Copyright

by

Emery David Berger

2002

The Dissertation Committee for Emery David Berger certifies that this is the approved version of the following dissertation:

Memory Management for High-Performance Applications

Memory Management for High-Performance Applications

by

Emery David Berger, M.S., B.S.

Dissertation

Presented to the Faculty of the Graduate School of

The University of Texas at Austin

in Partial Fulfillment

of the Requirements

for the Degree of

Doctor of Philosophy

The University of Texas at Austin

August 2002



Acknowledgments

I'd like to thank my advisor, Kathryn McKinley, and my *de facto* co-advisor Ben Zorn, for their invaluable guidance, insights, and help along the way. If not for Kathryn and Ben, it wouldn't have happened. Really. I'd also like to thank my first advisor, Bobby Blumofe, for helping me to develop a rigorous analytical and experimental approach to systems work.

Thanks to the Novell Corporation for supporting my doctoral work with a fellowship, and special thanks to Ben Zorn and Microsoft Research for supporting my doctorate with two internships, a grant, and a Microsoft Research Fellowship.

Thanks to Bruce Porter for his advice and support through the years, going above and beyond in rescuing certain unnamed people's chestnuts from fires, and to Steve Keckler and Calvin Lin, for great advice and hilarious conversation. Systems work requires lots of resources, and the CS staff have been tremendously helpful if not downright necessary, especially Patti Spencer, Fletcher Mattox, Boyd Merworth, and Kay Nettle.

It would have been possible, but far less enjoyable, were it not for the life support system that was "the lunch bunch", who made graduate school arguably a little too fun, except for the grueling spectacle of practice talks: Brendon Cahoon (thanks for bringing me your advisor!), Rich Cardone, Sam Guyer, Daniel Jiménez, Ram Mettu, and Phoebe Weidmann. The fact that we were never kicked out of any restaurant/café/bar is testament

to Austin's reputation as a tolerant city. It's been a blast.

Thanks to Scott Kaplan and Yannis Smaragdakis for their friendship, support of my

work, and advice that probably saved my career multiple times. Thanks to Tim Collins for

all of the above, plus for the zeal of his unending quest to help get me through to the other

side.

Thanks to my mom and dad and to my mother-in-law Joyce for helping us out in so

many ways.

Finally, I dedicate this thesis to my wife Elayne, the love of my life. El, you are my

density. And thanks to our babies, Sophia and Benjamin, just for being wonderful.

EMERY DAVID BERGER

The University of Texas at Austin

August 2002

vi

Memory Management for High-Performance Applications

Publication No.

Emery David Berger, Ph.D.

The University of Texas at Austin, 2002

Supervisor: Kathryn S. McKinley

Memory managers are a source of performance and robustness problems for ap-

plication software. Current general-purpose memory managers do not scale on multipro-

cessors, cause false sharing of heap objects, and systematically leak memory. Even on

uniprocessors, the memory manager is often a performance bottleneck. General-purpose

memory managers also do not provide the bulk deletion semantics required by many ap-

plications, including web servers and compilers. The approaches taken to date to address

these and other memory management problems have been largely ad hoc. Programmers

often attempt to work around these problems by writing custom memory managers. This

approach leads to further difficulties, including data corruption caused when programmers

inadvertently free custom-allocated objects to the general-purpose memory manager.

In this thesis, we develop a framework for analyzing and designing high-quality

memory managers. We develop a memory management infrastructure called heap layers

that allows programmers to compose efficient memory managers from reusable and inde-

vii

pendently testable components. We conduct the first comprehensive examination of custom memory managers and show that most of these achieve slight or no performance improvements over a state-of-the-art general-purpose memory manager. Building on the knowledge gained in this study, we develop a hybrid memory management abstraction called *reaps* that combines the best of both approaches, allowing server applications to manage memory quickly and flexibly while avoiding memory leaks. We identify a number of previously unnoticed problems with concurrent memory management and analyze previous work in the light of these discoveries. We then present a concurrent memory manager called *Hoard* and prove that it avoids these problems.

Table of Contents

Acknow	vledgments			V		
Abstrac	et			vii		
List of T	List of Tables xi					
List of l	List of Figures xvi					
Chapte	r 1 Introduction			1		
1.1	Problems with Current Memory Managers		,	1		
1.2	Contributions		,	3		
1.3	Summary of Contributions			5		
1.4	Outline			6		
Chapte	r 2 Background and Related Work			8		
2.1	Basic Concepts			8		
2.2	General-Purpose Memory Management			10		
2.3	Memory Management Infrastructures		,	11		
	2.3.1 Vmalloc			11		

	2.3.2	CMM	12
2.4	Custor	m Memory Management	13
	2.4.1	Construction and Use of Custom Memory Managers	13
	2.4.2	Evaluation of Custom Memory Management	15
Chapte	r 3 Ex	perimental Methodology	17
3.1	Bench	marks	17
	3.1.1	Memory-Intensive Benchmarks	17
	3.1.2	General-Purpose Benchmarks	19
3.2	Platfor	ms	20
3.3	Execut	tion Environment	20
Chapte	r 4 Co	omposing High-Performance Memory Managers	22
4.1	Heap I	Layers	24
	4.1.1	Example: Composing a Per-Class Allocator	27
	4.1.2	A Library of Heap Layers	29
4.2	Buildi	ng Special-Purpose Allocators	31
	4.2.1	197.parser	31
	4.2.2	176.gcc	33
4.3		176.gcc	
4.3		· ·	
4.3	Buildi	ng General-Purpose Allocators	35
4.3	Buildin 4.3.1	ng General-Purpose Allocators	35 36
4.3	Buildin 4.3.1 4.3.2 4.3.3	ng General-Purpose Allocators	35 36 38

4.6	Conclu	sion	44
Chapter	5 Rec	considering Custom Memory Management	51
5.1	Benchr	marks	52
	5.1.1	Emulating Custom Semantics	54
5.2	Custon	n Memory Managers	55
	5.2.1	Why Programmers Use Custom Memory Managers	55
	5.2.2	A Taxonomy of Custom Memory Managers	59
5.3	Evalua	ting Custom Memory Managers	61
	5.3.1	Evaluating Regions	63
5.4	Results	8	64
	5.4.1	Runtime Performance	64
	5.4.2	Memory Consumption	65
	5.4.3	Evaluating the Memory Consumption of Region Allocation	67
5.5	Discus	sion	68
5.6	Conclu	sions	70
Chapter	6 Me	emory Management for Servers	71
6.1	Drawb	acks of Regions	72
6.2	Deside	rata	73
6.3	Reaps:	Generalizing Regions and Heaps	73
	6.3.1	Design and Implementation	74
6.4	Results	3	76
	6.4.1	Runtime Performance	77
	642	Memory Consumption	78

	6.4.3	Experimental Comparison to Previous Work	3
	6.4.4	Reap in Apache)
6.5	Conclu	asion)
Chapter	r 7 Sca	alable Concurrent Memory Management 82	2
7.1	Motiva	ntion	5
	7.1.1	Allocator-Induced False Sharing of Heap Objects	5
	7.1.2	Blowup	
7.2		•	
1.2		•	
	7.2.1	Bounding Blowup	l
	7.2.2	Example	2
	7.2.3	Avoiding False Sharing	1
7.3	Analyt	ical Results	5
7.4	Bound	s on Blowup	5
	7.4.1	Proof	7
7.5	Bound	s on Synchronization	3
	7.5.1	Per-processor Heap Contention	3
	7.5.2	Global Heap Contention)
7.6	Experi	mental Results)
	7.6.1	Speed	2
	7.6.2	Scalability	
7.7		charing	
		·	
7.8	C	entation	
	7.8.1	Single-threaded Applications)
	7.8.2	Multithreaded Applications)

Vita			134
Bibliogra	Bibliography 12		
8.3	Availab	pility of Software	122
8.2	Future	Work	120
8.1	Contrib	outions	119
Chapter	8 Co	nclusion	119
7.10	Conclu	sion	117
	7.9.3	Multiple Heap Allocation	114
	7.9.2	Single Heap Allocation	113
	7.9.1	Taxonomy of Memory Allocator Algorithms	112
7.9	Related	l Work	112
	7.8.3	Sensitivity Study	110

List of Tables

3.1	Memory-intensive benchmarks. All programs are written in C, except as	
	noted	18
3.2	Statistics for the memory-intensive benchmarks. We divide by runtime with	
	the Lea allocator to obtain memory operations per second	18
3.3	General-purpose benchmarks. All programs are written in C, except as noted.	19
3.4	Statistics for the General-Purpose Benchmark suite	19
3.5	Platform characteristics. The number in parenthesis after CPU clock speed	
	indicates the number of processors. In every case, the L2 caches are unified	
	and the L1 caches are not	20
4.1	Executable sizes for variants of 197.parser	32
4.2	A library of heap layers, divided by category.	46
4.3	Runtime (in seconds) for the general-purpose allocators described in this	
	chapter. See Figure 4.9(a) for the graph of this data normalized to the Lea	
	allocator	47

4	1.4	Memory consumption (in bytes) for the general-purpose allocators described
		in this chapter. See Figure 4.9(b) for the graph of this data normalized to
		the Lea allocator
5	5.1	Benchmarks and inputs. All programs except C-Breeze are written in C 53
5	5.2	Characteristics of the custom memory managers in our benchmarks. Per-
		formance motivates all but one of the custom memory managers, while
		only two were (possibly) motivated by space concerns (see Section 5.2.1).
		"Same API" means that the memory manager allows individual object allo-
		cation and deallocation, and "chunks" means the custom memory manager
		obtains large blocks of memory from the general-purpose memory man-
		ager for its own use. "Stack" and "same size" refer to optimizations for
		particular allocation patterns (see Section 5.2.2)
5	5.3	Statistics for our custom allocation benchmarks, replacing custom memory
		allocation by general-purpose allocation. We compute the runtime percent-
		age of memory management operations with the default Windows allocator. 62
5	5.4	Peak memory (footprint) for region-based applications, in bytes. Using
		regions leads to an increase in footprint from 6% to 63% (average 23%) 68
7	7.1	Multithreaded benchmarks used in this chapter
7	7.2	Uniprocessor runtimes for single- and multithreaded benchmarks 103
7	7.3	Hoard fragmentation results and application memory statistics. We re-
		port fragmentation statistics for 14-processor runs of the multithreaded pro-
		grams. All units are in bytes
7	7.4	Runtime on 14 processors using Hoard with different empty fractions 111

- 7.5 Fragmentation on 14 processors using Hoard with different empty fractions. 111
- 7.6 A taxonomy of memory allocation algorithms discussed in this chapter. . . 113

List of Figures

4.1	Some of the smaller macros used by DLmalloc version 2.7.0	23
4.2	A conventional class hierarchy. The hierarchy is fixed, preventing reuse of	
	individual classes, and functionality can only be added by subclassing	25
4.3	Mixin-based hierarchies. Here, we can reuse the Child mixin in two sep-	
	arate hierarchies and freely compose mixins to get the desired functionality.	
	The right side of the diagram shows the actual C++ code required to build	
	Composition1 and Composition2	25
4.4	Incorporating a per-class pool with heap layers in three lines of code	28
4.5	Runtime comparison of the original 197.parser custom allocator and xal-	
	locHeap.	32
4.6	Runtime comparison of gcc with the original obstack and ObstackHeap	34
4.7	The implementation of SizeHeap.	36
4.8	A diagram of LeaHeap's architecture	38
4.9	Runtime and space comparison of the original Kingsley and Lea allocators	
	and their heap layers counterparts	40
4.10	The implementation of FreelistHeap.	48
4.11	The implementation of StrictSegHeap	49

4.12	The implementation of DebugHeap.	50
5.1	Runtime and space consumption for eight custom allocation benchmarks	56
5.2	An example of region-based memory allocation. Regions allocate mem-	
	ory by incrementing a pointer into successive chunks of memory. Region	
	deletion reclaims all allocated objects en masse by freeing these chunks	60
5.3	Normalized runtime and memory consumption for our custom allocation	
	benchmarks, comparing the original custom memory managers to the Win-	
	dows and Lea allocators.	64
5.4	The effect on memory consumption of not immediately freeing objects.	
	Programs that use region allocators are especially draggy. Lcc in partic-	
	ular consumes up to 3 times as much memory over time as required and	
	63% more at peak	67
6.1	An example of reap allocation and deallocation. Reaps add metadata to	
	objects allocated from regions so that they can be freed onto a heap, where	
	they are available for reuse	75
6.2	A description of the API and implementation of reaps	76
6.3	Normalized runtime and memory consumption for our custom allocation	
	benchmarks, comparing the original allocators to the Windows and Lea al-	
	locators and to reaps	77
6.4	Normalized runtimes (smaller is better). Reaps are almost as fast as the	
	original custom allocators and much faster than previous allocators with	
	similar semantics.	79

7.1	An example of allocator-induced false sharing of heap objects. The boxes
	correspond to allocated objects: the inside color reflects the allocating pro-
	cessor, and the outside color reflects the processor on which the freed object
	resides. Here the allocator parceled out one cache line to two processors
	(actively-induced false sharing), resulting in cache thrashing 86
7.2	This figure demonstrates how pure private heaps allocators can exhibit un-
	bounded memory consumption. Processor 0 allocates objects that processor
	1 frees. However, processor 0 cannot reclaim the memory on processor 1,
	and so s bytes "leak" on every iteration
7.3	This figure demonstrates how private heaps with ownership allocators can
	exhibit a P-fold blowup in memory consumption, where a round-robin
	producer-consumer pattern spreads memory across the processors 89
7.4	The effect of scheduling on memory consumption. When threads 1 and 2
	are serialized, the maximum footprint is $s.$ When the calls to malloc are
	concurrent, the maximum footprint is $2s$
7.5	Allocation and freeing in Hoard. See Section 7.2.2 for details 93
7.6	Pseudo-code for Hoard's malloc and free 95
7.7	Speedup graphs
7.8	Speedup graphs that exhibit the effect of allocator-induced false sharing 107

Chapter 1

Introduction

Memory management is one of the most enduring problems in computer science. The first papers on the subject appeared in the early sixties. Wilson's memory management survey papers from the nineties include over 220 citations [86, 87], and the subject remains an area of active research. Much current research on memory management focuses on automatic storage allocation (garbage collection). While garbage collection represents a software engineering advance over explicit storage allocation, the performance of garbage-collected languages (like Java) continues to lag behind those that use explicit memory management (like C and C++) [25, 59, 82]. Because we are concerned here with high-performance applications, we will focus exclusively on explicit memory management (which we hereafter refer to simply as "memory management" or "memory allocation").

1.1 Problems with Current Memory Managers

Despite the long history of memory management research, memory managers continue to be a source of performance and robustness problems for application software. We show that current general-purpose memory managers do not scale on multiprocessors, cause false sharing of heap objects, and systematically leak memory. Even for uniprocessors, the time spent allocating and freeing objects accounts for a significant proportion of the runtime of today's increasingly object-oriented applications (as high as 40%). For these applications, the memory manager is a performance bottleneck. General-purpose memory managers also do not provide the semantics needed by many applications. In particular, they do not support the *teardown* of objects (bulk deletion) associated with cancelled transactions or connections. This support is crucial in order to avoid memory leaks in some applications, including the Apache web server [2], and simplifies the writing of phase-oriented applications like compilers.

The approaches taken to date to address these and other memory management problems have been largely *ad hoc*. In an effort to provide more speed or scalability, programmers often write *custom* memory managers [17, 54, 56]. These memory managers take advantage of certain allocation behaviors or provide additional semantics. However, this approach suffers from a number of problems. Programmers usually must write these custom memory managers from scratch. We show that existing memory management infrastructures designed to simplify the creation of custom memory managers suffer from a number of problems that make them impractical.

Programmers using custom memory managers must also manage custom-allocated memory specially. Invoking the system's general-purpose memory manager on a custom-allocated object (or vice versa) can corrupt the heap or user-level data structures. The result is a significant bookkeeping burden on the programmer to ensure that objects are managed by the appropriate memory manager. Custom memory managers may also perform arbitrarily poorly when confronted with different allocation behaviors than those anticipated by

the programmer, both in terms of runtime and memory consumption.

Previous work on concurrent general-purpose memory managers has focused on reducing the scalability problems of serial memory managers. The earliest efforts are either too slow or only scale for particular application patterns (e.g., multiple threads allocate different-sized objects). More recent efforts suffer from false sharing of heap objects and memory leaks. In fact, prior to this work, the latter two issues had not been analyzed or measured.

The field of memory management has long suffered from an excessive focus on *ad hoc* solutions and empirical results. We believe that the current situation is the result of the lack of either a sound analytical framework or a solid experimental approach. This thesis lays a foundation for understanding and developing high-quality memory managers. Our solutions provide memory managers that satisfy the robustness, performance, and software engineering requirements of high-performance applications.

1.2 Contributions

We first build a framework for designing memory managers. Constructing high-quality memory managers presents a number of significant engineering challenges. We evaluate infrastructures designed to simplify memory manager construction but find that these incur unnecessary function call and virtual dispatch overhead. We develop a C++ infrastructure called *heap layers* that is both fast and flexible. Heap layers permits the construction of high-quality memory managers by mixing and matching components using templated classes known as "mixins". We build both custom and general-purpose allocators using heap layers and we show that the resultant memory managers match or exceed the performance and memory efficiency of their hand-coded counterparts. Heap layers thus provides

a framework for composing high-quality memory managers from well-tested components.

We then conduct a comprehensive evaluation of the performance of applications that use custom memory managers. Contrary to popular belief, we find that the Lea allocator [50], a high-quality general-purpose memory manager, provides nearly the same performance as custom memory managers for most, but not all, of the applications using custom memory managers that we tested. These results argue for solving most memory management problems in a general-purpose framework.

We find that many applications, including transaction-oriented servers and compilers, rely on custom memory managers based on *regions*. Region-based memory management permits only bulk deletion of all objects within separate areas of memory. We verify that programs using regions can achieve significant performance gains over general-purpose memory management. However, we show that regions can lead to substantial increases in memory consumption over that required, up to three times more. We extend the semantics of general-purpose memory managers by developing a new memory management abstraction called *reaps* [12]. Reaps are a hybrid of heaps and regions. We show that our implementation of reaps nearly matches the performance of regions. More importantly, we show that reaps provide greater flexibility for managing memory, simplify the coding of server applications, and offer the opportunity to reduce memory consumption.

Finally, we address the problem of scalable concurrent memory management for multiprocessors. For multiprocessor applications, we identify three key problems: lock contention in the memory manager, allocator-induced false sharing of heap objects, which can significantly degrade performance, and a blowup in memory consumption that can range from P (the number of processors) to unbounded memory consumption, which causes programs to fail by exhausting all available memory.

We develop *Hoard*, a fast, highly-scalable concurrent memory manager that largely avoids false sharing and is memory efficient. Hoard is the first allocator to simultaneously provide these features. Hoard combines one global heap and per-processor heaps with a novel discipline that provably bounds memory consumption and has very low synchronization costs in the common case. Our results on eleven programs demonstrate that Hoard yields low average fragmentation and improves overall program performance over the standard Solaris memory manager by up to a factor of 60 on 14 processors, and up to a factor of 18 over the next best memory manager we tested. These results show that Hoard is a scalable concurrent memory manager that can dramatically improve application performance.

1.3 Summary of Contributions

In this thesis, we develop a framework for understanding and designing high-quality memory managers, and in so doing, we solve a number of memory management problems for high-performance applications. We develop a memory management infrastructure that allows us to compose efficient memory managers from reusable and independently-testable components. We show that most previous custom memory managers achieve slight or no performance improvements over a state-of-the-art general-purpose memory manager. Building on the knowledge gained in our study of custom memory managers, we build a hybrid memory manager that combines the best of both approaches, allowing server applications to manage memory flexibly while avoiding memory leaks. We identify a number of previously unnoticed problems that arise in concurrent memory management and analyze previous work in the light of these discoveries. We then present a concurrent memory manager and prove that it avoids these problems.

Prior to our work, memory management research was dominated by ad hoc ap-

proaches, yielding brittle memory managers with serious problems. The standard practice for programmers had been to build custom memory managers. This workaround leads to further difficulties, including data corruption caused when programmers inadvertently free custom-allocated objects to the general-purpose memory manager. With our work, we have brought analysis and sound methodology to bear and developed a sound framework for building and understanding memory management. We have built memory managers suitable for use in modern high-performance applications. We believe our work lays the foundation for the development of robust memory managers that perform well in the face of arbitrary allocation patterns and that will be able to take full advantage of advances in computer architecture.

1.4 Outline

This thesis is organized as follows. In Chapter 2, we present background material and discuss recent related work in memory management, describing three modern memory managers and focusing on memory management infrastructures and custom memory management. We then describe our experimental methodology in Chapter 3. In Chapter 4, we present the heap layers infrastructure and use it to build two high-performance general-purpose memory managers that perform comparably to their highly-tuned C counterparts. We then compare custom and general-purpose memory managers in Chapter 5 and demonstrate that using custom memory managers generally does not yield significant performance improvements for uniprocessor applications. In Chapter 6, we address the special needs of server applications with reaps, and demonstrate that these provide increased flexibility and comparable performance to regions. We then focus on multiprocessor memory management in Chapter 7. We first discuss previous work and then describe Hoard in detail. Finally, we

summarize our contributions and discuss future research directions in Chapter 8.

Chapter 2

Background and Related Work

In this chapter, we first introduce general-purpose memory managers. We describe three representative memory managers in order to introduce some key memory management concepts. We then present related work in two of the three areas of memory management that are the subject of this thesis: memory management infrastructures and custom memory managers. We describe related work on concurrent memory management in Chapter 7 where we discuss allocator-induced false sharing and blowup in detail.

2.1 Basic Concepts

Most programs rely on dynamic memory management, the creation and deletion of objects at runtime (as opposed to static memory management, e.g., fixed-sized arrays). C programmers call void * ptr = malloc(s) to obtain a pointer to s bytes of memory, and call free(ptr) to release this memory for future requests. The C++ interface to the memory manager is type-safe: the programmer calls Object * p = new Object to simultaneously allocate and construct an Object, and calls delete p to finalize and

deallocate it.

Programmers expect memory managers to be both fast and memory-efficient, consuming as little memory as possible while rapidly satisfying all requests for memory. If the memory manager were free to relocate already-allocated objects, it would always be able to tightly bound memory consumption [24]. However, the memory models of languages like C and C++ do not permit the underlying memory manager to move allocated objects. These languages therefore require *non-moving* memory managers (often referred to here and elsewhere in the literature as *memory allocators*, or simply *allocators*). All such memory managers can suffer from *fragmentation*, or wasted memory. In the worst-case, this fragmentation can be as high as a factor of the logarithm of the ratio of the largest object size divided by the smallest object size [61]. This bound means that a program that manages 8-byte and 8K objects could consume 10 times as much memory as required $(\log(8192/8) = 10)$. However, the average fragmentation induced by a number of memory management algorithms on real applications is low (around 1.1) [46].

Drawing from experience and empirical studies [34, 46, 86], most current memory managers perform an approximation of *best-fit*, which provides both speed and reasonably low fragmentation for most applications. These memory managers attempt to satisfy memory requests with best-fitting chunks of memory – chunks that are the same size or slightly larger than the requests. In an attempt to maximize memory utilization, many memory managers perform *splitting* (breaking large objects into smaller ones) and *coalescing* (combining adjacent free objects). Splitting reduces *internal fragmentation* (wasted space inside allocated objects), while coalescing can reduce *external fragmentation* (all other wasted space).

The language specifications of C and C++ impose additional requirements on the

memory manager. Objects must be double-word aligned in order to be able to hold double-precision numbers (a requirement for many architectures). Therefore, the minimum object size is generally eight bytes. All object requests from 1 to 8 bytes therefore belong to the same *size class*, the range of object sizes that the memory manager treats identically.

2.2 General-Purpose Memory Management

Rather than discussing the vast number of general-purpose memory management algorithms¹, we focus on three representative memory managers in order to introduce some key concepts. Here we describe the Kingsley allocator used in BSD 4.2 [86], the Lea allocator [50], and the Windows XP allocator [60]. These allocators are in widespread use ² and span the spectrum between maximizing speed and minimizing memory consumption.

The Kingsley allocator is a power-of-two *segregated fits* allocator: all allocation requests are rounded up to the next power of two, and objects from different size classes are never combined. This rounding can lead to severe internal fragmentation, because in the worst case, it allocates twice as much memory as requested. Further, once the allocator allocated memory for an object of a given size, it cannot reuse the memory for another size: the allocator performs no splitting or coalescing. This algorithm is well known to be among the fastest memory allocators (avoiding relatively expensive splitting and coalescing operations) although it is among the worst in terms of fragmentation [46].

The Lea allocator is an approximate best-fit allocator that manages objects differently based on their size. The Lea allocator manages small objects (smaller than 64 bytes) using exact-size *quicklists*, linked lists of freed objects for each multiple of 8 bytes from

¹See Wilson *et al.* for an extensive survey [86].

²The Linux allocator (in GNU libc) is based on the Lea allocator[31].

8 to 64. Requests for a medium-sized object (64 bytes to 128K) and certain other events trigger the Lea allocator to coalesce all of the objects in these quicklists in the hope that this reclaimed space can be reused for the medium-sized object. In other words, the coalescing of small objects is *deferred* until this trigger condition occurs. The Lea allocator performs *immediate* coalescing and splitting of medium-sized objects to approximate best-fit. Objects larger than 128K are allocated and freed using the virtual memory mapping functions. The Lea allocator is the best overall allocator (in terms of the combination of speed and memory usage) of which we are aware [46].

The Windows XP allocator is a best-fit allocator with 127 exact-size quicklists, one linked list of freed objects for each multiple of 8 bytes. Objects larger than 1024 bytes are obtained from a sorted linked list, sacrificing speed for a good fit. When applications use the multithreaded version of the library, the allocator manages quicklists using atomic operations rather than locks.

2.3 Memory Management Infrastructures

We know of only two previous infrastructures for building memory managers: *vmalloc*, by Vo, and *CMM*, by Attardi, Flagella, and Iglio. We describe these systems, focusing on their performance and flexibility.

2.3.1 Vmalloc

The most successful customizable memory manager of which we are aware is the *vmalloc* allocator [83]. Vmalloc lets the programmer define multiple regions (distinct heaps) with different disciplines for each. The programmer performs customization by supplying user-defined functions and structs that manage memory. These structs are instances of

the type Vmdisc_t, which contains exactly three members: memoryf, a function pointer used to obtain memory, exceptf, a function pointer used to simulate exceptions (e.g., an out-of-memory condition), and round, a rounding factor applied to memory requests.

By carefully chaining together the calls to memoryf and exceptf, it is possible to use vmalloc to compose heaps. Each abstraction layer pays the penalty of a function call. This approach often prevents many useful optimizations, in particular method inlining. The vmalloc infrastructure limits the programmer to a small set of functions for memory allocation and deallocation; a programmer cannot add new functionality or new methods as we describe in Section 4.3.1. These limitations dramatically reduce vmalloc's usefulness as an extensible infrastructure, and compromise its performance.

2.3.2 CMM

Attardi, Flagella, and Iglio created an extensive C++-based system called the Customizable Memory Management (CMM) framework [3, 4]. The primary focus of the CMM framework is garbage collection. The only non-garbage collected heaps provided by the framework are a single "traditional manual allocation discipline" heap (whose policy the authors do not specify) called UncollectedHeap and a zone allocator called TempHeap. A programmer can create separate regions by subclassing the abstract class CmmHeap, which uses virtual methods to obtain and reclaim memory. For every memory allocation, deallocation, and crossing of an abstraction boundary, the programmer must thus pay the cost of one virtual method call. As in vmalloc, this approach often prevents compiler optimizations across method boundaries. The virtual method approach also limits flexibility. In CMM, subclasses cannot implement functions not already provided by virtual methods in the base heap. Also, since class hierarchies are fixed, it is not possible to have one class (such as

FreelistHeap, described in Section 4.1.1) with two different parent heaps in different contexts.

2.4 Custom Memory Management

2.4.1 Construction and Use of Custom Memory Managers

Most academic research on special-purpose (custom) allocation has focused on profile-based optimization of general-purpose allocation. Grunwald and Zorn's *CustoMalloc* builds memory allocators from allocation traces, optimizing the allocator based on the range of object sizes and their frequency of usage [34]. Other profile-based allocators use lifetime information to improve performance and reference information to improve locality for explicit memory management [6, 64].

Two custom memory allocators are especially popular and merit special attention. *Freelist-based allocators* [53, 56, 75] keep same-sized objects on a linked-list, yielding very fast allocation and deallocation of these objects (avoiding splitting, coalescing, and size calculations). *Region allocators* [29, 30, 37, 63, 77] allocate space for objects from large chunks of memory obtained from the general-purpose memory manager. Object allocation in regions is very fast, consisting of bumping a pointer and checking to ensure that the current chunk still has space (getting a new one from the general-purpose memory manager if needed). A region allocator cannot free objects within a region. Rather, the region allocator deletes all of the chunks at once when the region as a whole is no longer needed.

Numerous articles and books have appeared in the trade press presenting custom memory allocators as an optimization technique. Bulka and Mayhew devote two entire chapters to the development of a number of custom memory allocators [17]. Meyers de-

scribes in detail the use of a freelist-based per-class custom allocator in "Effective C++" [53] and returns to the topic of custom allocators in the sequel [54]. Milewski also discusses per-class allocators as an optimization technique [56]. Hanson devotes a chapter to an implementation of regions ("arenas"), citing both the speed and software engineering benefits of regions as motivation [38]. Ellis and Stroustrup describe the syntactic facilities that allow overloading operator new, simplifying the use of custom allocators in C++ [23], and Stroustrup describes per-class allocators that use these facilities [75]. In all but Hanson's work, the authors present custom memory allocation as a widely effective optimization, while our results suggest that only regions yield performance improvements. We present a generalization of custom allocators called reaps in Chapter 6 and show that reaps capture the high performance of region allocators.

Region allocation, variously known as arenas, groups, and zones [37, 63] has recently attracted attention as an alternative to garbage collection. Tofte and Talpin present a system that provides automatic region-based memory management for ML [77]. Gay and Aiken describe *safe* regions which raise an error when a programmer deletes a region containing live objects and introduce the RC language, an extension to C that further reduces the overhead of safe region management [29, 30]. While these authors present only the benefits of regions, we investigate in Chapters 5 and 6 the hidden memory consumption cost and limitations of regions and present an alternative that avoids these drawbacks and combines individual object deletion with the benefits of regions.

In addition to the standard malloc/free interface, Windows also provides a Windows-specific memory allocation interface that we refer to as Windows Heaps (all function calls begin with Heap). The Windows Heaps interface is exceptionally rich, including multiple heaps and some region semantics (but not nested regions) along with individual

object deletion [60]. Vmalloc, a memory allocation infrastructure that we describe above, also provides (non-nested) regions that permit individual object deletion [83]. We show in Section 5.4.3 that neither of these implementations match the performance of regions or reaps.

Regions have also been incorporated into Real-Time Java to allow real-time guarantees that cannot be provided by any existing garbage collector algorithm or implementation [15]. These regions, while somewhat different from traditional region-based allocators in that they are associated with one or more computations [9], suffer from the same problems as traditional regions. In particular, threads in a producer-consumer relationship cannot use region allocation without causing unbounded memory consumption. We believe that adapting reaps to the setting of Real-Time Java is a fruitful topic for future research.

2.4.2 Evaluation of Custom Memory Management

The only previous work evaluating the impact of custom memory allocators is by Zorn. Zorn compared custom ("domain-specific") allocators to general-purpose memory allocators [88]. He analyzed the performance of four benchmarks (cfrac, gawk, Ghostscript, and Perl) and found that the applications' custom allocators only slightly improved performance (from 2% to 7%) except for Ghostscript, whose custom allocator was outperformed by most of the general-purpose allocators he tested. Zorn also found that custom allocators generally had little impact on memory consumption. His study differs from that performed in Chapter 5 in a number of ways. Ours is a more comprehensive study of custom allocation, including a benchmark suite covering a wide range of custom memory allocators, while Zorn's benchmarks include essentially only one variety.³ We also address custom alloca-

³These allocators are all variants of what we call per-class allocators in Section 5.2.2.

tors whose semantics differ from those of general-purpose allocators (e.g., regions), while Zorn's benchmarks use only semantically equivalent custom allocators.

In this section, we have discussed several general-purpose memory managers, existing memory management infrastructures, and custom memory managers. In Chapter 4, we present our heap layers infrastructure and show how it improves on past work. We perform a detailed evaluation of custom memory managers in Chapter 5, comparing these to general-purpose memory managers, which we find perform identically or nearly as well in most cases. However, existing general-purpose memory managers do not provide adequate support for server-style and multithreaded applications, which we address in Chapters 6 and 7. In the next chapter, we present our experimental methodology that we use in the remainder of this thesis.

Chapter 3

Experimental Methodology

To evaluate memory managers, we use analysis whenever possible but also rely on a large number of experiments. Here we describe the different sets of benchmarks we use in this thesis, our hardware platforms, and our experimental methodology.

3.1 Benchmarks

We have gathered two suites of benchmarks that we use to evaluate a wide range of memory management characteristics. We call these the Memory-Intensive and General-Purpose benchmark suites, and use them to measure different aspects of memory management.

3.1.1 Memory-Intensive Benchmarks

The Memory-Intensive Benchmark suite comprises a number of memory-intensive programs, most of which were described by Zorn and Wilson [35, 46] and shown in Table 3.1. A memory-intensive program has at least one of the following characteristics: it allocates and frees many objects, it consumes a significant amount of memory, or it spends a signifi-

Memory-Intensive Benchmarks				
Benchmark	Description	Input		
cfrac	factors numbers	a 36-digit number		
espresso	optimizer for PLAs	test2		
lindsay (C++)	hypercube simulator	script.mine		
LRUsim	a locality analyzer	an 800MB trace		
Perl	Perl interpreter	perfect.in		
roboop (C++)	Robotics simulator	included benchmark		

Table 3.1: Memory-intensive benchmarks. All programs are written in C, except as noted.

Memory-Intensive Benchmark Statistics							
Benchmark	Total objects	Total memory	Max in use	Total/Max	Avg. size	Mem. ops/sec	
		(in bytes)	(in bytes)		(in bytes)		
cfrac	10,890,166	222,745,704	176,960	1258.7	20	1,207,862	
espresso	4,477,737	1,130,107,232	389,152	2904.0	252	218,276	
lindsay	108,862	7,418,120	1,510,840	4.9	68	72,300	
LRUsim	39,139	1,592,992	1,581,552	1.0	41	94	
perl	8,548,435	162,451,960	293,928	552.7	19	257,809	
roboop	9,268,221	332,058,248	16,376	20,277.1	36	1,701,786	

Table 3.2: Statistics for the memory-intensive benchmarks. We divide by runtime with the Lea allocator to obtain memory operations per second.

cant amount of time performing memory operations, that is, allocating and freeing memory.

The suite includes the following programs: *cfrac* factors arbitrary-length integers, *espresso* is an optimizer for programmable logic arrays, *lindsay* is a hypercube simulator, *LRUsim* analyzes locality in reference traces, *perl* is the Perl interpreter included in SPEC2000 (253.perlbmk), and *roboop* is a robotics simulator. As Table 3.2 shows, these programs exercise memory allocator performance in both speed and memory efficiency, with the exception of *LRUsim*. This table also includes the number of objects allocated and their average size. The programs' footprints range from just 16K (for *roboop*) to over 1.5MB (for *LRUsim*). For all of the programs except *lindsay* and *LRUsim*, the ratio of total memory allocated to the maximum amount of memory in use is large, showing that they allocate and free many objects. The programs' rates of memory allocation and deallocation (memory operations per second) range from under one hundred to almost two million per

	General Benchmarks				
164.gzip	GNU zip data compressor [68]	test/input.compressed 2			
181.mcf	Vehicle scheduler [68]	test-input.in			
186.crafty	Chess program [68]	test-input.in			
252.eon (C++)	Ray tracer [68]	test/chair.control.cook			
253.perlbmk	Perl interpreter [68]	perfect.pl b 3			
254.gap	Groups language interpreter [68]	test.in			
255.vortex	Object-oriented DBM [68]	test/lendian.raw			
300.twolf	CAD placement & routing [68]	test.net			
espresso	Optimizer for PLAs [69]	test2			
lindsay (C++)	Hypercube simulator [86]	script.mine			

Table 3.3: General-purpose benchmarks. All programs are written in C, except as noted.

General-Purpose Benchmark Statistics						
Benchmark	Total objects	Total memory	Max in use	Total/Max	Avg size	Mem. ops/sec
		(in bytes)	(in bytes)		(in bytes)	
164.gzip	1,307	7,983,304	6,615,288	1.2	6108	676
181.mcf	54	96,607,514	96,601,049	1.0	1,789,028	100
186.crafty	87	887,944	885,520	1.0	10,206	21
252.eon	1,647	51,563	33,200	1.6	31	13,595
253.perlbmk	8,888,870	144,514,214	284,029	508.8	16	451,796
254.gap	50	67,180,715	67,113,782	1.0	1,343,614	43
255.vortex	186,483	66,617,881	17,784,239	3.7	357	26,294
300.twolf	9,458	532,177	66,891	8.0	56	30,904
espresso	4,483,621	1,116,708,854	373,348	2,991.1	249	342,661

Table 3.4: Statistics for the General-Purpose Benchmark suite.

second. Except for *LRUsim*, memory operations account for a significant portion of the runtime of these programs. *LRUsim* qualifies as a memory-intensive program because it consumes a relatively large amount of memory compared to the others in this suite, but we include it primarily because of its inclusion in past work on memory managers.

3.1.2 General-Purpose Benchmarks

The General-Purpose Benchmark suite comprises programs drawn from the integer SPEC95 and SPEC2000 benchmark suites [68] and is shown in Table 3.3. The SPEC benchmarks are CPU-intensive and so are useful for measuring CPU performance. We use these pro-

Platform	CPU	OS	RAM	Cache sizes
PC Platform 1	Pentium II, 366 MHz (1)	Windows 2000	128 MB	L2: 256K, L1: 16K
PC Platform 2	Pentium III, 600 MHz (1)	Windows XP	320 MB	L2: 256K, L1: 16K
Sun Platform	UltraSparc, 400 MHz (14)	Solaris 7	2 GB	L2: 4MB, L1: 16K

Table 3.5: Platform characteristics. The number in parenthesis after CPU clock speed indicates the number of processors. In every case, the L2 caches are unified and the L1 caches are not.

grams as a baseline for understanding the behavior of memory managers on programs that do not generally make intensive use of the memory allocator.

3.2 Platforms

For uniprocessor experiments, we use Intel-based systems running Windows. Programs were compiled with Visual C++ 6.0 and run on one of two dedicated personal computers, PC Platform 1 and 2. Table 3.5 describes all of our platforms in detail.

We conducted multiprocessor experiments on the Sun platform, a dedicated Enterprise E5000. Nearly all programs (including the allocators) were compiled using the GNU C++ compiler version 2.80 at the highest possible optimization level (-06). We use GNU C++ because we encountered errors when we used high optimization levels for the vendor compiler (Sun Workshop compiler version 5.0). However, we did use the vendor compiler for the one benchmark (Barnes-Hut), which ran considerably faster than the GNU C++ version.

3.3 Execution Environment

In all cases, we performed experiments on dedicated machines. For runtimes, we report the arithmetic mean of at least three runs, after one warm-up run. On the PC platforms, we run

programs at real-time priority, preventing all background applications from running at all. These steps ensure that variation in runtime remains minimal (below 1%).

For most of the experiments in this thesis, we substitute memory allocators in existing applications by statically linking in replacement allocators. That is, we reroute all calls to malloc, etc., from the system library to our replacement allocator. This approach intercepts all memory operations performed by the application, including those made by library code (e.g., printf) and initialization code. We link in a memory allocation tracer that logs all memory operations to gather allocation statistics, including those in the tables above and those in the remainder of this thesis.

Chapter 4

Composing High-Performance

Memory Managers

Building high-quality memory managers presents numerous software engineering challenges. General-purpose memory managers must simultaneously be very fast and keep memory consumption as low as possible. Balancing these goals is difficult. The approach used by the Lea allocator is to implement memory operations with large, monolithic C functions (hundreds of lines long) and employing heavy use of macros to avoid function call overhead. As an example, Figure 4.1 depicts just a fraction of the macros used by DL-malloc version 2.7.0. This approach to software development yields suitably fast code but at the considerable expense of sacrificing modularity, extensibility, and maintainability.

To address these problems, we present a flexible and efficient infrastructure for building memory managers called *heap layers*. Heap layers provide a foundation for composing memory managers from a collection of reusable components. This infrastructure is based on a combination of C++ templates and inheritance called *mixins* [16]. Mixins

```
/* check/set/clear inuse bits in known places */
#define inuse_bit_at_offset(p, s)\
  (((mchunkptr)(((char*)(p)) + (s)))->size & PREV_INUSE)

#define set_inuse_bit_at_offset(p, s)\
  (((mchunkptr)(((char*)(p)) + (s)))->size |= PREV_INUSE)

#define clear_inuse_bit_at_offset(p, s)\
  (((mchunkptr)(((char*)(p)) + (s)))->size &= ~(PREV_INUSE))
```

Figure 4.1: Some of the smaller macros used by DLmalloc version 2.7.0.

are classes whose superclass may be changed. Using mixins allows the programmer to code memory managers as composable layers that a compiler can implement with efficient code. Unlike previous approaches, we show that this technique allows programmers to write highly modular and reusable code with no abstraction penalty. We describe a number of high-performance custom allocators that we built by mixing and matching heap layers. We show that these allocators match or improve performance when compared with their hand-tuned, monolithic C counterparts on a selection of C and C++ programs.

In this chapter, we demonstrate that the heap layers infrastructure can be used effectively to build high performance general-purpose allocators. We evaluate two general-purpose allocators we developed using heap layers over a period of three weeks, and compare their performance to the Kingsley allocator, a fast general-purpose allocator, and the Lea allocator, an allocator that is both fast and memory-efficient (see Chapter 4.3). While the current heap layers allocator does not quite achieve the fragmentation and performance of the Lea allocator, it comes close. The Lea allocator is highly tuned and has undergone many revisions over a period of more than seven years [50]. Our heap layers version is vastly more flexible, as programmers can use it to manage distinct ranges or special kinds of memory (e.g., shared memory or memory-mapped files). However, the usefulness of

heap layers goes beyond the replication of existing custom memory managers (which we show in Chapter 5 do not yield significant performance gains over good general-purpose memory managers) and general-purpose memory managers.

Heap layers combine composability and high-performance. They dramatically simplify the reuse of a complex memory manager such as the Lea allocator as part of a larger memory manager, which would otherwise be a daunting software engineering task. In Chapter 6, we use heap layers to develop our implementation of reaps, a new memory management abstraction that extends the functionality of the Lea allocator.

The remainder of this chapter is organized as follows. In Section 4.1, we describe how we use mixins to build heap layers and demonstrate how we can mix and match a few simple heap layers to build and combine allocators. In Section 4.2, we show how we implement some real-world custom allocators using heap layers and present performance results. Section 4.3 then describes two general-purpose allocators built with heap layers and compares their runtime and memory consumption to the Kingsley and Lea allocators. We describe some of the software engineering benefits of heap layers in Section 4.4, and in Section 4.5, we show how heap layers provide a convenient infrastructure for memory allocation experiments.

4.1 Heap Layers

While programmers often write memory allocators as monolithic pieces of code, they tend to think of them as consisting of separate pieces. Most general-purpose allocators treat objects of different sizes differently. The Lea allocator uses one algorithm for small objects, another for medium-sized objects, and yet another for large objects. Conceptually at least, these heaps consist of a number of separate heaps that are combined in a hierarchy to form

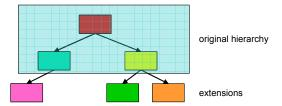


Figure 4.2: A conventional class hierarchy. The hierarchy is fixed, preventing reuse of individual classes, and functionality can only be added by subclassing.

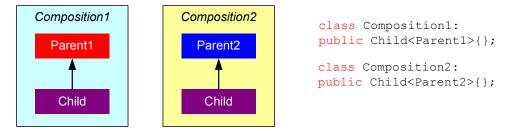


Figure 4.3: Mixin-based hierarchies. Here, we can reuse the Child mixin in two separate hierarchies and freely compose mixins to get the desired functionality. The right side of the diagram shows the actual C++ code required to build Composition1 and Composition2.

one big heap.

The standard way to build components like these in C++ uses virtual method calls at each abstraction boundary. The overhead caused by virtual method dispatch is significant when compared with the cost of memory allocation. This implementation style also greatly limits the opportunities for optimization since the compiler often cannot optimize across method boundaries. Building a class hierarchy through inheritance also fixes the relationships between classes in a single inheritance structure, making reuse difficult. For example, Figure 4.2 depicts a standard class hierarchy. Classes embedded in this hierarchy cannot be reused in other hierarchies, and the only way to extend the functionality is by subclassing.

To address these concerns, we use *mixins* to build our heap layers. Mixins are classes whose superclass may be changed (they may be reparented) [16]. The C++ imple-

mentation of mixins [80] consists of a templated class that subclasses its template argument¹:

```
template <class Super>
class Mixin : public Super {};
```

Mixins overcome the limitation of a single class hierarchy, enabling the reuse of classes in different hierarchies. For instance, we can use Child in two different hierarchies, Child \rightarrow Parent1 and Child \rightarrow Parent2 (where the arrow means "inherits from"), by defining Child as a mixin and composing the classes as shown in Figure 4.3.

A heap layer is a mixin that provides a malloc and free method and that follows certain coding guidelines. The malloc function returns a memory block of the specified size, and the free function deallocates the block. As long as the heap layer follows the guidelines we describe below, programmers can easily compose heap layers to build heaps. One layer can obtain memory from its parent by calling SuperHeap::malloc() and can return it with SuperHeap::free(). Heap layers also implement thin wrappers around system-provided memory allocation functions like malloc, sbrk, or mmap. We term these thin-wrapper layers *top heaps*, because they appear at the top of any hierarchy of heap layers.

We require that heap layers adhere to the following coding guidelines in order to ensure composability. First, malloc must correctly handle NULL returned by a superheap to allow an out-of-memory condition to propagate through a series of layers or to be handled by an exception-handling layer. Second, the layer's destructor must free any memory held by the layer. This action allows heaps composed of heap layers to be deleted in their entirety in one step.²

¹Every recent C++ compiler we have tested now supports this construct.

²This functionality will prove useful for the development of region-like allocators in Chapter 5.

4.1.1 Example: Composing a Per-Class Allocator

One common way of improving memory allocation performance is to allocate all objects from a highly-used class from a per-class pool of memory. Because all such objects are the same size, memory can be managed by a simple singly-linked freelist [48]. Programmers often implement these per-class allocators in C++ by overloading the new and delete operators for the class.³

Below we show how we can combine two heap layers to implement per-class pools. We define a class called PerClassHeap that allows a programmer to adapt a class to use any heap layer as its allocator:

```
template <class Object, class SuperHeap>
class PerClassHeap : public Object {
  public:
    inline void * operator new (size_t sz) {
      return getHeap().malloc (sz);
    }
    inline void operator delete (void * ptr) {
      getHeap().free (ptr);
    }
  private:
    static SuperHeap& getHeap (void) {
      static SuperHeap theHeap;
      return theHeap;
    }
};
```

³We show in Chapter 5 that such custom memory managers are generally ineffective but use them only as a simple demonstration of heap layers.

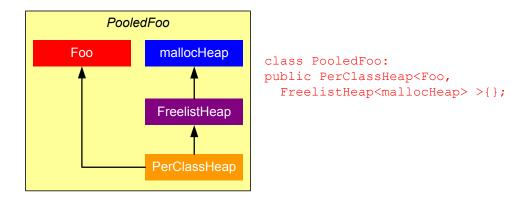


Figure 4.4: Incorporating a per-class pool with heap layers in three lines of code.

We build on the above with a very simple heap layer called FreelistHeap. This layer implements a linked list of free objects of the same size. Malloc removes one object from the freelist if one is available, and free places memory on the freelist for later reuse. Freelist-based allocation is a common idiom because it provides fast allocation and freeing and reuses the most-recently freed memory which may provide good locality. However, this approach is limited to handling only one size of object. The code for FreelistHeap appears in Figure 4.10 without the error checking included in the actual code to guarantee that all objects are the same size.

We can now combine PerClassHeap and FreelistHeap with mallocHeap (a thin layer over the system-supplied malloc and free) to make a subclass of *Foo* that uses per-class pools. We give the template expression corresponding to this composition in Figure 4.4. Note that this approach takes just three lines of code and does not require modifying the original class.

One of the key advantages of heap layers over other memory management infrastructures is that the compiler can inline method calls to effectively collapse the entire heap layer hierarchy into what is, from the compiler's point of view, one monolithic class. This inlining enables cross-layer optimizations and eliminates most function calls. For the code shown above, the C++ compiler is able to completely inline the fast path (when memory is recycled from a freelist). Heap layers also enable the compiler to make more fine-grained inlining decisions, which can further improve performance, as we show in Section 4.2.1.

4.1.2 A Library of Heap Layers

We have built a comprehensive library of heap layers that allows programmers to build a range of memory allocators with minimal effort by composing these ready-made layers. Table 4.2 lists a number of these layers, which we group into the following categories:

Top heaps. A "top heap" is a heap layer that provides memory directly from the system and at least one appears at the top of any hierarchy of heap layers. These thin wrappers over system-based memory allocators include mallocHeap (which uses the system malloc and free) mmapHeap (which uses mmap and munmap), and sbrkHeap (which uses sbrk() for UNIX systems and an sbrk() emulator for Windows).

Building-block heaps. Programmers can use these simple heaps in combination with other heaps described below to implement heaps that are more complex. We provide an adapter called AdaptHeap that lets us embed a dictionary data structure inside freed objects so we can implement variants of FreelistHeap, including DLList, a FIFO-ordered, doubly-linked freelist that allows constant-time removal of objects from anywhere in the freelist. This heap supports CoalesceHeap, which performs splitting and coalescing of adjacent objects belonging to different freelists into one object.

Combining heaps. These heaps combine a number of heaps to form one new heap. These include two segregated-fits layers, SegHeap and StrictSegHeap (described in Sec-

tion 4.3.1), and HybridHeap, a heap that uses one heap for objects smaller than a given size and another for larger objects.

Utility layers. Utility layers include ANSIWrapper, which provides ANSI-C compliant behavior for malloc and free to allow a heap layer to replace the system-supplied allocator. A number of layers supply multithreaded support, including LockedHeap, which *code-locks* a heap for thread safety (acquires a lock, performs a malloc or free, and then releases the lock), and ThreadHeap and PHOThreadHeap, which implement finer-grained multithreaded support. Error handling is provided by ThrowExceptionHeap, which throws an exception when its superheap is out of memory. We also provide heap debugging support with DebugHeap, which tests for multiple frees and other common memory management errors.

Object representation. SizeHeap maintains object size in a header just preceding the object. CoalesceableHeap does the same but also records whether each object is free in the header of the next object in order to facilitate coalescing.

Special-purpose heaps. We provide a number of heaps optimized for managing objects with known lifetimes, including two heaps for stack-like behavior (ObstackHeap and XallocHeap, described in Sections 4.2.1 and 4.2.2) and a region-based allocator (ZoneHeap).

General-purpose heaps. We also implement two heap layers useful for general-purpose memory allocation: KingsleyHeap and LeaHeap, described in Sections 4.3.1 and 4.3.2.

We wrote these heap layers as a series of include files, all included by the header file heaplayers.h. For C++ programs, we can use these heap layers directly. However, to

replace custom allocators in C programs, we wrap heap layers with a C API. When replacing the general-purpose allocators, we redefine malloc and free and the C++ operators new and delete to refer to the desired allocator.

4.2 Building Special-Purpose Allocators

In this section, we investigate the performance implications of building allocators using heap layers. Specifically, we evaluate the performance of two applications (197.parser and 176.gcc from the SPEC2000 benchmark suite) that make extensive use of custom allocators, a topic we discuss in greater depth in Chapter 5. We wrote versions of these allocators as well as two general-purpose memory managers using heap layers. We show that these heaps match the performance of the original carefully-tuned allocators. In Section 4.3, we show similar results for general-purpose memory managers.

4.2.1 197.parser

The 197.parser benchmark is a natural-language parser for English written by Sleator and Temperley. It uses a custom allocator the authors call *xalloc* that is optimized for stack-like behavior. This allocator uses a fixed-size region of memory (in this case, 30MB) and always allocates after the last block that is still in use by bumping a pointer. Freeing a block marks it as free, and if it is the last block, the allocator resets the pointer back to the new last block in use. Xalloc can free the entire heap quickly by setting the pointer to the start of the memory region. This allocator is a good example of appropriate use of a custom allocator. As in most custom allocation strategies, it is not appropriate for general-purpose memory allocation. For instance, if an application never frees the last block in use, this algorithm would exhibit unbounded memory consumption.

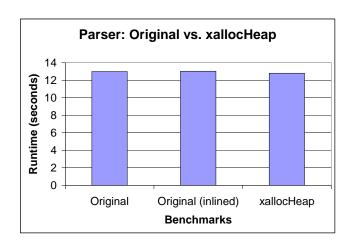


Figure 4.5: Runtime comparison of the original 197.parser custom allocator and xallocHeap.

197.parser variant	Executable size
original	211,286
original (inlined)	266,342
XallocHeap	249,958
XallocHeap (inlined)	249,958

Table 4.1: Executable sizes for variants of 197.parser.

We replaced xalloc with a new heap layer, XallocHeap. This layer, which we put on top of MmapHeap, is the same as the original allocator, except that we replaced a number of macros by inline static functions. We did not replace the general-purpose allocator, which uses the Windows 2000 heap. We ran 197 parser against the SPEC test input to measure the overhead that heap layers added. Figure 4.5 presents these results. We were quite surprised to find that using layers actually slightly *reduced* runtime (by just over 1%), although this reduction is barely visible in the graph. The source of this small improvement is due to the increased opportunity for code reorganization that layers provide.

When using layers, the compiler can schedule code with much greater flexibility. Since each layer is a direct procedure call, the compiler can decide what pieces of the layered code are most appropriate to inline at each point in the program. The monolithic implementations of xalloc/xfree in the original can only be inlined in their entirety. Table 4.1 shows that the executable sizes for the original benchmark are the smallest when the allocation functions are not declared inline and the largest when they are inlined, while the version with XallocHeap lies in between (the compiler inlined the allocation functions with XallocHeap regardless of our use of the inline directive). Inspecting the assembly output reveals that the compiler made more fine-grained decisions on what code to inline and thus achieved a better trade-off between program size and optimization opportunities to yield improved performance. In sum, the heap layers approach works well for this simple custom memory manager. In the next section, we explore the use of heap layers for a more sophisticated custom allocator.

4.2.2 176.gcc

Gcc uses *obstacks*, a well-known custom memory allocation library [86]. Obstacks also are designed to take advantage of stack-like behavior, but in a more radical way than xalloc. Obstacks consist of a number of large memory "chunks" that are linked together. Allocation of a block bumps a pointer in the current chunk, and if there is not enough room in a given chunk, the obstack allocator obtains a new chunk from the system. Freeing an object deal-locates all memory allocated after that object. Obstacks also support a grow() operation, akin to realloc(). The programmer can increase the size of the current block, and if this block becomes too large for the current chunk, the obstack allocator copies the current object to a new, larger chunk.

Gcc uses obstacks in a variety of phases during compilation. The parsing phase in particular uses obstacks extensively. In this phase, gcc uses the obstack grow operation

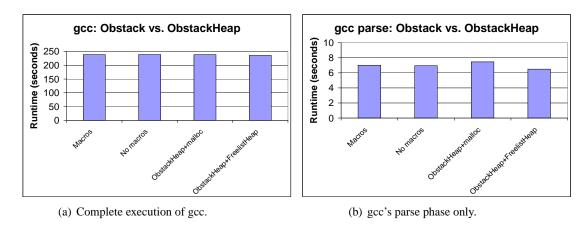


Figure 4.6: Runtime comparison of gcc with the original obstack and ObstackHeap.

for symbol allocation in order to avoid a fixed limit on symbol size. When entering each lexical scope, the parser allocates objects on obstacks. When leaving a scope, it frees all of the objects allocated within that scope by freeing the first object it allocated.

Obstacks have been heavily optimized over a number of years and make extensive use of macros. We implemented ObstackHeap in heap layers and provided C-based wrapper functions that implement the obstack API. This effort required about one week and consists of 280 lines of code (around 100 are to implement the API wrappers). By contrast, the GNU obstack library consists of around 480 lines of code and was refined over a period of at least six years.

We performed four experiments with gcc using one of the reference inputs (scilab.i). We measured two versions of the original: the unaltered version, and one with macros in the obstack implementation replaced by function calls. We also measured gcc with two variants of ObstackHeap: an ObstackHeap layered on top of mallocHeap, and an ObstackHeap version that uses a FreelistHeap to optimize allocation and freeing of the default chunk size and mallocHeap for larger chunks:

```
class ObstackType :
  public ObstackHeap<4096,
    HybridHeap<4096 + 8, // Obstack overhead
         FreelistHeap<mallocHeap>,
          mallocHeap> {};
```

As with 197.parser, we did not replace the general-purpose allocator. Figure 4.6(a) shows the total execution time for each of these cases, while Figure 4.6(b) shows only the parse phase. Layering ObstackHeap on top of FreelistHeap results in an 8% improvement over the original in the parse phase, although its improvement over the original for the full execution of gcc is minimal (just over 1%).

4.3 Building General-Purpose Allocators

In this section, we consider the performance implications of building general-purpose allocators using heap layers. Specifically, we compare the performance of the Kingsley and Lea allocators [50] to allocators with very similar architectures created by composing heap layers. Our goal is to understand whether the performance costs of heap layers prevent the approach from being viable for building general-purpose allocators. We map the designs of these allocators to heap layers and then compare the runtime and memory consumption of the original allocators to our heap layer implementations, KingsleyHeap and LeaHeap. To evaluate allocator runtime performance and fragmentation, we use the Memory-Intensive benchmark suite described in Section 3.1.1. Memory operations account for a significant portion of their runtime for these benchmarks except for *LRUsim*, and exercise both the speed and memory efficiency of memory allocators.

4.3.1 The Kingsley Allocator

We first show how we can build KingsleyHeap, a complete general-purpose allocator using the FreelistHeap layer described in Section 4.1.1 composed with one new heap layer. We show that KingsleyHeap, built using heap layers, performs as well as the Kingsley allocator.

The Kingsley allocator needs to know the sizes of allocated objects so it can place them on the appropriate free list. An object's size is often kept in metadata just before the object itself, but it can be represented in other ways. We can abstract away object representation by relying on a getSize() method that must be implemented by a superheap. SizeHeap is a layer that records object size in a header immediately preceding the object.

```
template <class SuperHeap>
class SizeHeap : public SuperHeap {
public:
  inline void * malloc (size_t sz) {
    // Add room for a size field.
    freeObject * ptr = (freeObject *)
      SuperHeap::malloc (sz + sizeof(freeObject));
    // Store the requested size.
    ptr->sz = sz;
    return (void *) (ptr + 1);
  inline void free (void * ptr) {
    SuperHeap::free ((freeObject *) ptr - 1);
  inline static size_t getSize (void * ptr) {
    return ((freeObject *) ptr - 1)->sz;
private:
  union freeObject {
    size_t sz;
    double _dummy; // for alignment.
  };
};
```

Figure 4.7: The implementation of SizeHeap.

StrictSegHeap provides a general interface for implementing strict segregated fits alloca-

tion. Segregated fits allocators divide objects into a number of *size classes*, which are ranges of object sizes that are grouped together (e.g., all objects between 32 and 36 bytes are treated as 36-byte objects). Memory requests for a given size are satisfied directly from the "bin" corresponding to the requested size class. The heap returns deallocated memory to the appropriate bin. StrictSegHeap's arguments include the number of bins, a function getSizeClass mapping object sizes to size classes, a function getClassMaxSize that reports the largest size for a given size class, the heap we use for each bin, and the parent heap (for larger objects). The implementation of StrictSegHeap is 32 lines of C++ code. The class definition appears at the end of this chapter in Figure 4.11.

We now build KingsleyHeap using these layers. First, we implement helper functions that support power-of-two size classes (integer \log function and exponentiation functions). We can now define KingsleyHeap. We implement KingsleyHeap as a StrictSegHeap with 29 bins and power-of-two size classes (supporting an object size of up to $2^{32}-1$ bytes). Each size class is implemented using a FreelistHeap that gets memory from SbrkHeap (a thin layer over sbrk()).

A C++ programmer now uses this heap by declaring it as an object and directly using the malloc and free calls.

```
KingsleyHeap kHeap;
void * ptr = kHeap.malloc (20);
```

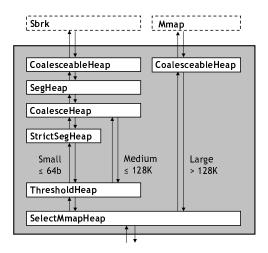


Figure 4.8: A diagram of LeaHeap's architecture.

kHeap.free (ptr);

The implementation of the Kingsley allocator in heap layers requires just 100 lines of code (comparing favorably with 553 lines in the original allocator). This exercise shows that heap layers are sufficiently flexible to build an actual general-purpose memory allocator. In the next section, we use heap layers to develop a more ambitious allocator based on the Lea allocator, reusing and building on the StrictSegHeap and SizeHeap components described above.

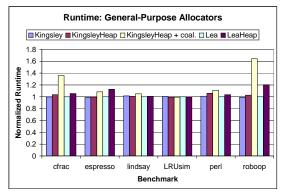
4.3.2 The Lea Allocator

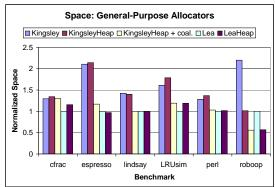
Version 2.7.0 of the Lea allocator is a hybrid allocator with different behavior for different object sizes. For small objects (\leq 64 bytes), the allocator uses quick lists; for large objects (\geq 128K bytes), it uses virtual memory (mmap), and for medium-sized objects, it performs approximate best-fit allocation [50]. The strategies it employs are somewhat intricate but it is possible to decompose most of these into a hierarchy of layers.

Figure 4.8 shows the heap layers representation of LeaHeap, which is closely mod-

eled after the Lea allocator. The shaded area represents LeaHeap, while the Sbrk and Mmap heaps depicted at the top are parameters. At the bottom of the diagram, object requests are managed by a SelectMmapHeap, which routes large size requests to be eventually handled by the Mmap parameter. Smaller requests are routed to ThresholdHeap, which both routes size requests to a small and medium heap and in certain instances (e.g., when a sufficiently large object is requested), frees all of the objects held in the small heap. We implemented coalescing and splitting using two layers. CoalesceHeap performs splitting and coalescing, while CoalesceableHeap provides object headers and methods that support coalescing. Seg-Heap is a more general version of StrictSegHeap described in Section 4.3.1 that searches through all of its heaps for available memory. Not shown in the picture are AdaptHeap and DLList. AdaptHeap lets us embed a dictionary data structure within freed objects, and for LeaHeap, we use DLList, which implements a FIFO doubly-linked list. While LeaHeap is not a complete implementation of the Lea allocator (which includes other heuristics to further reduce fragmentation), it is a faithful model that implements most of its important features, including the hierarchy described here.

We built LeaHeap in a total of three weeks. We were able to reuse a number of layers, including SbrkHeap, MmapHeap, and SegHeap. The layers that implement coalescing (CoalesceHeap and CoalesceableHeap) are especially useful and can be reused to build other coalescing allocators, as we show in Section 4.5. The new layers constitute around 500 lines of code, not counting comments or white space, while the Lea allocator is over 2,000 lines of code. LeaHeap is more flexible than the original Lea allocator. For instance, a programmer can use multiple instances of LeaHeaps to manage distinct ranges of memory and thus provide some memory protection, which is not possible with the original. Similarly, we can make these heaps thread-safe when needed by wrapping them with





- (a) Runtime normalized to the Lea allocator.
- (b) Space (memory consumption) normalized to the Lea allocator.

Figure 4.9: Runtime and space comparison of the original Kingsley and Lea allocators and their heap layers counterparts.

a LockedHeap layer. Because of this flexibility of heap layers, we can easily include *both* a thread-safe and non-thread-safe version of the same allocator in the same application so that an application only incurs the cost of locking when necessary.

4.3.3 Experimental Results

We ran the benchmarks in Table 3.1 with the Kingsley allocator, Kingsley-Heap, Kingsley-Heap plus coalescing (which we discuss in Section 4.5), the Lea allocator, and LeaHeap. In Figure 4.9(a) we present a comparison of the runtimes of our benchmark applications normalized to the original Lea allocator (we present the data used for this graph in Table 4.3). The average increase in runtime for Kingsley-Heap over the Kingsley allocator is just below 2%. For the two extremely allocation-intensive benchmarks, *cfrac* and *roboop*, the increase in runtime is just over 3%, demonstrating that the overhead of heap layers has minimal impact. Despite its clean decomposition into a number of layers, Kingsley-Heap performs nearly as well as the original hand-coded Kingsley allocator. Runtime of LeaHeap

is between 1/2% faster and 20% slower than the Lea allocator (an average of 7% slower).

Figure 4.9(b) shows memory consumption for the same benchmarks normalized to the Lea allocator (we present the data used for this graph in Table 4.4). We define memory consumption as the high-water mark of memory requested from the operating system. For the Kingsley and Lea allocators, we used the amount reported by these programs; for the heap layers allocators, we directly measured the amount requested by both SbrkHeap and MmapHeap. KingsleyHeap's memory consumption is between 54% less and 11% more (on average 5.5% less), while LeaHeap's memory consumption is between 44% less and 19% more (on average 2% less) than the Lea allocator. The outlier is *roboop*, which has an extremely small footprint (just 16K) that exaggerates the memory efficiency of the heap layers allocators. Excluding *roboop*, the average increase in memory consumption for Kingsley-Heap is 4% and for LeaHeap is 6.5%.

This investigation provides several insights. First, we have demonstrated that the heap layers framework is sufficiently robust that we can use it to develop quite sophisticated allocator implementations. Furthermore, we have shown that we can quickly (in a matter of weeks) assemble an allocator that is structurally similar to one of the best general-purpose allocators available. In addition, its performance and fragmentation are comparable to the original allocator.

4.4 Software Engineering Benefits

Our experience with building and using heap layers has been quite positive. Some of the software engineering advantages of using mixins to build software layers (e.g., heap layers) have been discussed previously, especially focusing on ease of refinement [7, 18, 67]. We found that using heap layers as a means of stepwise refinement greatly simplified allocator

construction. We also found the following additional benefits of using layers.

Because we can generally use any single layer to replace an allocator, we are often able to test and debug layers in isolation, making building allocators a much more reliable process. By adding and removing layers, we can find buggy layers by process of elimination. To further assist in layer debugging, we built a simple DebugHeap layer (shown in Figure 4.12) that checks for a variety of memory allocation errors, including invalid and multiple frees. To accomplish this checking, DebugHeap maintains a map of allocated objects and their size. Invalid use of the memory manager, such as an attempt to free an object not present in the allocation map, causes an assertion to be raised (here, FREE_CALLED_ON_INVALID_OBJECT).

During development, we insert this debugging layer between pairs of layers as a sanity check. DebugHeap is also useful as a layer for finding errors in client applications. By using it with our heap layers allocators, we discovered a number of serious allocation errors (multiple frees) in p2c, a program we had planned to use as a benchmark.

The combination of error-checking in heap layers with compiler elimination of layer overhead encourages the division of allocators into many layers. When porting our first version of the LeaHeap to Solaris, we found that one of our layers, CoalesceSegHeap, contained a bug. This heap layer provided the functionality of SegHeap as well as coalescing, splitting and adding headers to allocated objects. This bug motivated us to break out coalescing and header management into different layers (CoalesceHeap and Coalesceable-Heap). By interposing DebugHeap, we found the bug quickly.

4.5 Heap Layers as an Experimental Infrastructure

Because heap layers simplify the creation of memory allocators, we can use them to perform a wide range of memory allocation experiments that previously would have required a substantial programming effort. In this section, we describe one such experiment that demonstrates the use of heap layers as an experimental infrastructure.

As Figures 4.9(a) and 4.9(b) demonstrate, the Kingsley allocator is fast but suffers from excessive memory consumption. Wilson and Johnstone attribute this effect to the Kingsley allocator's lack of coalescing or splitting that precludes reuse of objects for different-sized requests [46]. A natural question is to what extent adding coalescing remedies this problem and what impact it has on performance. Using heap layers, we just add coalescing and splitting with the layers we developed for LeaHeap.

We ran our benchmarks with this coalescing Kingsley heap and report runtime and performance numbers in the figures and tables as "KHeap + coal." Coalescing has a dramatic effect on memory consumption, bringing KingsleyHeap fairly close to the Lea allocator. Coalescing decreases memory consumption by an average of 50% (as little as 3% and as much as 80%). For most of the programs, the added cost of coalescing has little impact, but on the extremely allocation-intensive benchmarks (*cfrac* and *roboop*), this cost is significant. This experiment demonstrates that coalescing achieves effective memory utilization, even for an allocator with high internal fragmentation caused by rounding up allocation requests to the nearest power-of-two. It also shows that the performance impact of immediate coalescing is significant for allocation-intensive programs, in contrast to the Lea allocator which defers coalescing to certain circumstances, as described in Section 2.2.

4.6 Conclusion

In this chapter, we describe a framework in which custom and general purpose allocators can be effectively constructed from composable, reusable parts. Our framework, heap layers, uses C++ templates and inheritance to allow the rapid creation of high-performance memory managers. Even though heap layers introduce many layers of abstraction into an implementation, building allocators using heap layers can actually match or improve the performance of monolithic allocators. This non-intuitive result occurs, as we show, because compiler-directed inlining effectively eliminates the overhead of heap layers.

Based on our design, we implement a library of reusable heap layers: layers specifically designed to combine heaps, layers that provide heap utilities such as locking and debugging, and layers that support application-specific semantics such as region allocation and stack-structured allocation. We also demonstrate how to combine these layers to create special and general purpose allocators.

To evaluate the cost of building allocators using heap layers, we present a performance comparison of two custom allocators found in SPEC2000 programs (197.parser and 176.gcc) against an equivalent implementation based on heap layers. In both cases, we show that the use of heap layers improves performance slightly over the original implementation. This surprising result demonstrates the software engineering benefits described above have no performance penalty for these programs. We also compare the performance of a general-purpose allocator based on heap layers against the performance of the Lea allocator, widely considered to be among the best uniprocessor allocators available. While the allocator based on heap layers currently requires more CPU time (7% on average), we anticipate that this difference will shrink as we spend more time tuning our implementation. Furthermore, because our implementation is based on layers, we can easily provide

an efficient scalable version of our allocator for multithreaded programs, whereas the Lea allocator requires significant effort to rewrite for this case.

Our results suggest a number of additional research directions. First, because heap layers are so easy to combine and compose, they provide an excellent infrastructure for doing comparative performance studies. Using heap layers, we can easily study questions like the cache effect of size tags, or the locality effects of internal or external fragmentation. Second, we anticipate growing our library of standard layers to increase the flexibility of composing high-performing allocators. Finally, we believe that heap layers greatly simplify the creation of novel memory managers. In the remainder of this thesis, we use heap layers as a foundation for building better general-purpose memory managers.

A Library of Heap Layers					
	Top Heaps				
mallocHeap	A thin layer over malloc				
mmapHeap	A thin layer over the virtual memory manager				
sbrkHeap	A thin layer over sbrk (contiguous memory)				
	Building-Block Heaps				
AdaptHeap	Adapts data structures for use as a heap				
BoundedFreelistHeap	A freelist with a bound on length				
ChunkHeap	Manages memory in chunks of a given size				
CoalesceHeap	Performs coalescing and splitting				
FreelistHeap	A freelist (caches freed objects)				
•	Combining Heaps				
HybridHeap	Uses one heap for small objects				
	and another for large objects				
SegHeap	A general segregated fits allocator				
StrictSegHeap	A strict segregated fits allocator				
	Utility Layers				
ANSIWrapper	Provides ANSI-malloc compliance				
DebugHeap	Checks for a variety of allocation errors				
LockedHeap	Code-locks a heap for thread safety				
PerClassHeap	Use a heap as a per-class allocator				
PHOThreadHeap	A private heaps with ownership allocator [10]				
ProfileHeap	Collects and outputs fragmentation statistics				
ThreadHeap	A pure private heaps allocator [10]				
ThrowExceptionHeap	Throws an exception when the parent heap				
	is out of memory				
TraceHeap	Outputs a trace of allocations				
UniqueHeap	A heap type that refers to one heap object				
	Object Representation				
CoalesceableHeap	Provides support for coalescing				
SizeHeap	Records object sizes in a header				
	Special-Purpose Heaps				
ObstackHeap	A heap optimized				
	for stack-like behavior and fast resizing				
ZoneHeap	A zone ("region") allocator				
XallocHeap	A heap optimized for stack-like behavior				
	General-Purpose Heaps				
KingsleyHeap	Fast but high fragmentation				
LeaHeap	Not quite as fast but low fragmentation				

Table 4.2: A library of heap layers, divided by category.

Runtime for General-Purpose Allocators						
Benchmark	Kingsley	KingsleyHeap	KHeap + coal.	Lea	LeaHeap	
cfrac	19.02	19.75	25.94	19.09	20.14	
espresso	40.66	40.91	44.56	41.12	46.33	
lindsay	3.05	3.04	3.16	3.01	3.03	
LRUsim	836.67	827.10	826.44	831.98	828.36	
perl	66.94	70.01	73.61	66.32	68.60	
roboop	10.81	11.19	17.89	10.89	13.08	

Table 4.3: Runtime (in seconds) for the general-purpose allocators described in this chapter. See Figure 4.9(a) for the graph of this data normalized to the Lea allocator.

	Memory Consumption for General-Purpose Allocators						
Benchmark	Kingsley	KingsleyHeap	KHeap + coal.	Lea	LeaHeap		
cfrac	270,336	280,640	271,944	208,896	241,272		
espresso	974,848	992,032	541,696	462,848	448,808		
lindsay	2,158,592	2,120,752	1,510,688	1,515,520	1,506,720		
LRUsim	2,555,904	2,832,272	1,887,512	1,585,152	1,887,440		
perl	425,984	454,024	342,344	331,776	337,408		
roboop	45,056	20,760	11,440	20,480	11,616		

Table 4.4: Memory consumption (in bytes) for the general-purpose allocators described in this chapter. See Figure 4.9(b) for the graph of this data normalized to the Lea allocator.

```
template <class SuperHeap>
class FreelistHeap : public SuperHeap {
public:
  FreelistHeap (void)
    : myFreeList (NULL)
  { }
  ~FreelistHeap (void) {
    // Delete everything on the freelist.
    void * ptr = myFreeList;
    while (ptr != NULL) {
      void * oldptr = ptr;
      ptr = (void *) ((freeObject *) ptr)->next;
      SuperHeap::free (oldptr);
  inline void * malloc (size_t sz) {
    // Check the freelist first.
    void * ptr = myFreeList;
    if (ptr == NULL) {
      ptr = SuperHeap::malloc (sz);
    } else {
      myFreeList = myFreeList->next;
    }
    return ptr;
  inline void free (void * ptr) {
    // Add this object to the freelist.
    ((freeObject *) ptr)->next = myFreeList;
    myFreeList = (freeObject *) ptr;
private:
  class freeObject {
  public:
    freeObject * next;
  freeObject * myFreeList;
};
```

Figure 4.10: The implementation of FreelistHeap.

```
template <int NumBins,
          int (*getSizeClass) (size_t),
          size_t (*getClassMaxSize) (int),
          class LittleHeap,
          class BigHeap>
class StrictSegHeap : public BigHeap {
public:
  inline void * malloc (size_t sz) {
   void * ptr;
    int sizeClass = getSizeClass (sz);
    if (sizeClass >= NumBins) {
      // This request was for a "big" object.
     ptr = BigHeap::malloc (sz);
    } else {
      size_t ssz = getClassMaxSize(sizeClass);
      ptr = myLittleHeap[sizeClass].malloc (ssz);
   return ptr;
  inline void free (void * ptr) {
   size_t objectSize = getSize(ptr);
    int objectSizeClass = getSizeClass (objectSize);
    if (objectSizeClass >= NumBins) {
      BigHeap::free (ptr);
    } else {
      while (getClassMaxSize(objectSizeClass) > objectSize) {
        objectSizeClass--;
      myLittleHeap[objectSizeClass].free (ptr);
    }
  }
private:
LittleHeap myLittleHeap[NumBins];
};
```

Figure 4.11: The implementation of StrictSegHeap.

```
template <class SuperHeap>
class DebugHeap : public SuperHeap {
private:
  // A freed object has a special (invalid) size.
  enum { FREED = -1 };
  // "Error messages", used in asserts.
  enum { MALLOC_RETURNED_ALLOCATED_OBJECT = 0,
         FREE_CALLED_ON_INVALID_OBJECT = 0,
         FREE_CALLED_TWICE_ON_SAME_OBJECT = 0 };
public:
  inline void * malloc (size_t sz) {
    void * ptr = SuperHeap::malloc (sz);
    if (ptr == NULL) return NULL;
    // Fill the space with a known value.
    memset (ptr, 'A', sz);
    mapType::iterator i = allocated.find (ptr);
    if (i == allocated.end()) {
      allocated.insert (pair<void *, int>(ptr, sz));
    } else {
      if ((*i).second != FREED) {
        assert (MALLOC_RETURNED_ALLOCATED_OBJECT);
      } else {
       (*i).second = sz;
    return ptr;
  inline void free (void * ptr) {
    mapType::iterator i = allocated.find (ptr);
    if (i == allocated.end()) {
      assert (FREE_CALLED_ON_INVALID_OBJECT);
    } else if ((*i).second == FREED) {
      assert (FREE_CALLED_TWICE_ON_SAME_OBJECT);
    } else {
      // Fill the space with a known value.
      memset (ptr, 'F', (*i).second);
      (*i).second = FREED;
      SuperHeap::free (ptr);
  }
private:
  typedef map<void *, int> mapType;
  // A map of tuples: (obj address, size).
 mapType allocated;
};
```

Figure 4.12: The implementation of DebugHeap.

Chapter 5

Reconsidering Custom Memory

Management

Programmers seeking to improve performance often incorporate custom memory managers into their applications. Custom memory managers aim to take advantage of application-specific patterns of memory usage to manage memory more efficiently than a general-purpose memory manager. For instance, the SPEC2000 benchmark 197.parser runs over 60% faster with its custom memory manager than with the Windows XP memory allocator [11]. Numerous books and articles recommend custom memory managers as an optimization technique [17, 54, 56]. The use of custom memory managers is widespread, including the Apache web server [2], the GCC compiler [28], three of the SPECint2000 benchmarks [68], and the C++ Standard Template Library [26, 65], all of which we examine here. The C++ language provides language constructs that directly support custom memory management (overloading operator new and delete) [23].

In this chapter, we perform a comprehensive evaluation of custom allocation. We

survey a variety of applications that use a wide range of custom memory managers. We compare their performance and memory consumption to general-purpose memory managers. We were surprised to find that, contrary to conventional wisdom, custom allocation generally does not improve performance, and in one case, actually leads to performance degradation. A state-of-the-art general-purpose memory manager (the Lea allocator [50]) yields performance equivalent to custom memory management for six of our eight benchmarks. However, we find that one particular class of custom memory manager, known as *regions*, provides significant performance benefits for the remaining two cases. These results suggest that most programmers seeking faster memory allocation should generally use the Lea allocator rather than writing their own custom memory manager.

The remainder of this chapter is organized as follows. We describe our benchmarks in Section 5.1. In Section 5.2, we analyze the structure of custom memory managers used by our benchmark applications. We describe our experimental infrastructure and methodology in Section 5.3 and present experimental results in Section 5.4. We discuss our results in Section 5.5, explaining why we believe programmers used custom memory managers despite the fact that these do not provide the performance they promise.

5.1 Benchmarks

We list the benchmarks we use in this chapter in Table 5.1, including general-purpose allocation benchmarks that we use for comparison with custom allocation in Section 5.4.3. Most of our benchmarks come from the SPECint2000 benchmark suite [68]. For the custom allocation benchmarks, we include a number of programs used in prior work on memory allocation. These programs include those used by Gay and Aiken (Apache, Icc, and mudlle) [29, 30], and boxed-sim, used by Chilimbi [19]. We also use the C-Breeze compiler infra-

Benchmarks					
custom allocation					
197.parser	English parser [68]	test.in			
boxed-sim	Balls-in-box simulator [19]	-n 3 -s 1			
<i>C-breeze</i> (C++)	C-to-C optimizing compiler [36]	espresso.c			
175.vpr	FPGA placement & routing [68]	test placement			
176.gcc	Optimizing C compiler [68]	scilab.i			
apache	Web server [2]	see Section 5.3			
lcc	Retargetable C compiler [27]	scilab.i			
mudlle	MUD compiler/interpreter [29]	time.mud			

Table 5.1: Benchmarks and inputs. All programs except C-Breeze are written in C.

structure [36]. C-Breeze makes intensive use of the C++ Standard Template Library (STL), and most implementations of the STL use custom memory managers, including the one we use in this study (STLport, officially recommended by IBM) [26, 65].

We use the largest inputs available to us for most of the custom allocation benchmarks, except for 175.vpr and 197.parser. For these and the general-purpose benchmarks from SPEC2000, we used the test inputs. The overhead imposed by our binary instrumentation made runtimes for the reference inputs and the resultant trace files intractable. We excluded just one SPEC benchmark, 256.bzip2, because we could not process even its test inputs.

We describe all of the inputs we used to drive our benchmarks in Table 5.1 except for Apache. To drive Apache, we follow Gay and Aiken and run on the same computer a program that fetches a large number of static web pages. While this test is unrealistic, it serves two purposes. First, isolating performance from the usual network and disk I/O bottlenecks magnifies the performance impact of custom allocation. Second, using the same benchmark as Gay and Aiken facilitates comparison with their work.

5.1.1 Emulating Custom Semantics

Custom memory managers occasionally support semantics that differ from the C memory allocation interface. In order to replace these custom allocators with malloc and free, we must emulate their semantics on top of the standard allocation calls. We wrote and tuned an emulator to provide the full range of region semantics used by our benchmark applications, including nested regions and obstacks (see Section 5.2.2). Emulation is both slower and less space-efficient than actual region allocation, and so provides a conservative lower bound on performance. Using emulation allows us to see whether a less efficient implementation of the region policy has a significant effect on space or runtime performance.

Our emulator uses the general-purpose memory manager for each allocated object, but records a pointer for each object so that when the application deletes an emulated region, the emulator can call free on each allocated object. We record this pointer information in an out-of-band dynamic array associated with each emulated region, rather than within the allocated objects. This method ensures that the last access to any allocated object is by the client program and not by our emulator. Using this technique means that our emulator has no impact on object drag, which we measure in Section 5.4.3. However, emulation has an impact on space. Every allocated object requires 4 bytes of memory (for its record in the dynamic array) in addition to per-object overhead (4–8 bytes). Eliminating this overhead is an advantage of region-based memory managers, but the inability to free individual objects may have a much greater impact on space, which we explore in Section 5.3.1.

5.2 Custom Memory Managers

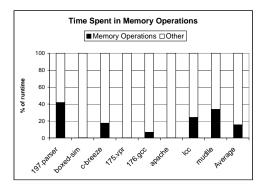
In this section, we explain exactly what we mean by custom memory memory managers. We discuss the reasons why programmers use them and survey a wide range of custom memory managers, describing briefly what they do and how they work.

We use the term custom memory allocation in a proscribed way to denote any memory allocation mechanism that differs from general-purpose allocation in at least one of two ways. First, a custom memory manager may provide more than one object for every allocated chunk of memory obtained from the general-purpose memory manager. Second, it may not immediately return objects to the system or to the general-purpose memory manager. For instance, a custom memory manager may obtain large chunks of memory from the general-purpose memory manager which it carves up into a number of objects. A custom memory manager might also defer object deallocation, returning objects to the system long after the object is last used or becomes unreachable.

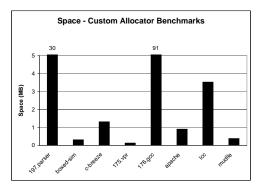
Our definition of custom memory managers excludes, among others, wrappers that perform certain tests (e.g., for null return values) before returning objects obtained from the general-purpose memory manager. We also exclude from consideration memory managers that serve as infrastructures for implementing object layout optimizations [20, 79].

5.2.1 Why Programmers Use Custom Memory Managers

There are a variety of reasons why programmers use custom memory managers. Runtime performance is the principal reason cited by programmers and authors of books on programming [17, 38, 53, 54, 56, 75]. Because the per-operation cost of most system general-purpose memory managers is an order of magnitude higher than that of custom memory managers, programs that make intensive use of the memory manager may see performance



(a) Time spent in memory management operations for eight custom allocation benchmarks, with their memory managers replaced by the Windows allocator (see Section 5.1.1). Memory management operations account for up to 40% of program runtime (on average, 16%), indicating a substantial opportunity for optimization.



(b) Memory consumption for eight custom allocation benchmarks, including *only memory allocated* by the custom memory managers. Most of these consume relatively small amounts of memory on modern hardware, suggesting little opportunity for reducing memory consumption.

Figure 5.1: Runtime and space consumption for eight custom allocation benchmarks.

improvements by using custom memory managers.

Improving performance.

Figure 5.1(a) shows the amount of time spent in memory operations on eight applications using a wide range of custom memory managers, with the custom memory manager replaced by the Windows allocator¹. Many of these applications spend a large percentage of their runtime in the memory manager (16% on average), demonstrating an opportunity to improve performance by optimizing memory management.

Nearly all of our benchmarks use custom memory managers to improve performance. This goal is often explicitly stated in the documentation or source code. For instance, the Apache API (application-programmer interface) documentation claims that its custom memory manager ap_palloc "is generally faster than malloc." The STLport im-

¹For 176.gcc, Apache, lcc, and mudlle, we use the emulator described in Section 5.1.1.

plementation of STL (used in our runs of C-Breeze) refers to its custom memory manager as an "optimized node allocator engine", while 197.parser's memory manager is described as working "best for 'stack-like' operations." Allocation with obstacks (used by 176.gcc) "is usually very fast as long as the objects are usually small" and mudlle's region-based memory manager is "fast and easy". Because Hanson cites performance benefits for regions in his book [38], we assume that they intended the same benefit for lcc. Lcc also includes a per-class custom memory manager, intended to improve performance, which had no observable performance impact.³ The per-class freelist-based custom memory manager for boxed-sim also appears intended to improve performance.

Reducing memory consumption.

While programmers primarily use custom memory managers to improve performance, they also occasionally use them to reduce memory consumption. One of our benchmarks, 175.vpr, uses custom allocation exclusively to reduce memory consumption, stating that its custom memory manager "should be used for allocating fairly small data structures where memory-efficiency is crucial." The use of obstacks in 176.gcc might also be partially motivated by space considerations. While the source documentation is silent on the subject, the documentation for obstacks in the GNU C library suggests it as a benefit. Figure 5.1(b) shows the amount of memory consumed by custom memory managers in our benchmark applications. Only 197.parser and 176.gcc consume significant amounts of memory on

²From the documentation on obstacks in the GNU C library.

³Hanson, in a private communication, indicated that the only intent of the per-class allocator was performance. In the results presented here, we disabled this custom memory manager to isolate the impact of its region-based memory manager.

⁴See the comment for my_chunk_malloc in util.c.

⁵"And the only space overhead per object is the padding needed to start each object on a suitable boundary."

	Motivation		Policy				Mechanism			
	perf.	space	s/w	same	region	nested	mult.	chunk	stack	same
Benchmark			eng.	API			areas			size
custom pattern										
197.parser	✓			✓				✓	\checkmark	
per-class										
boxed-sim	✓			✓			\checkmark			✓
c-breeze (STL)	✓			✓			\checkmark			\checkmark
region										
175.vpr		\checkmark			\checkmark		\checkmark	✓		
176.gcc (obstack)	✓	\checkmark	\checkmark		\checkmark		\checkmark	✓	\checkmark	
apache (nested)	✓		\checkmark		\checkmark	\checkmark	\checkmark	✓		
lcc	✓		\checkmark		\checkmark		\checkmark	✓		
mudlle	✓		\checkmark		\checkmark		\checkmark	✓		

Table 5.2: Characteristics of the custom memory managers in our benchmarks. Performance motivates all but one of the custom memory managers, while only two were (possibly) motivated by space concerns (see Section 5.2.1). "Same API" means that the memory manager allows individual object allocation and deallocation, and "chunks" means the custom memory manager obtains large blocks of memory from the general-purpose memory manager for its own use. "Stack" and "same size" refer to optimizations for particular allocation patterns (see Section 5.2.2).

modern hardware (30MB and 91MB, respectively). However, recall that we use small input sizes in order to be able to process the trace files.

Improving software engineering.

Writing custom code to replace the general-purpose memory manager is generally not a good software engineering practice. Memory allocated via a custom memory manager cannot be managed later by another custom memory manager or the general-purpose memory manager. Inadvertently calling free on a custom-allocated object can corrupt the heap and lead to a segmentation violation. The result is a significant bookkeeping burden on the programmer to ensure that objects are freed by the correct memory manager. Custom memory managers also can make it difficult to understand the sources of memory consumption in a program. Using custom memory managers often precludes the use of memory leak

detection tools like Purify [39]. Use of custom allocators also precludes the option of later substituting a parallel allocator to provide SMP scalability [10], a garbage collector to protect against memory leaks [62], or a shared-multilanguage heap [85].

However, custom memory managers can provide some important software engineering benefits. The use of region-based custom memory managers in parsers and compilers (e.g., 176.gcc, lcc, and mudlle) simplifies memory management [38]. Regions provide separate memory areas that a single call deletes in their entirety. Multithreaded server applications use regions to isolate the memory spaces of separate threads (*sandboxing*), reducing the likelihood that one thread will accidentally overwrite another thread's data. Server applications like the Apache web server also use regions to prevent memory leaks, tearing down all memory associated with a terminated connection simply by freeing the associated region. However, regions do not allow individual object deletion, so an entire region must be retained as long as just one object within it remains live. This policy can lead to excessive memory consumption and prevents the use of regions for certain usage patterns, as we explore in Section 5.4.3.

5.2.2 A Taxonomy of Custom Memory Managers

In order to outperform the general-purpose memory manager, programmers apply knowledge they have about some set of objects. For instance, programmers use regions to manage objects that are known to be dead at the same time. Programmers also write custom memory managers to take advantage of object sizes or other allocation patterns.

We break down the memory managers from our custom allocation benchmarks in terms of several characteristics in Table 5.2. We divide these into three categories: the *motivation* behind the programmer's use of a custom memory manager, the *policies* they

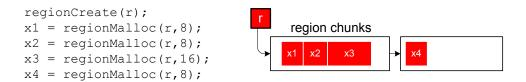


Figure 5.2: An example of region-based memory allocation. Regions allocate memory by incrementing a pointer into successive chunks of memory. Region deletion reclaims all allocated objects *en masse* by freeing these chunks.

implement, and the *mechanisms* used to implement these policies. Notice that in all but one case (175.vpr), performance was a motivating factor. We explain the meaning of each characteristic in the descriptions of the custom memory managers below.

Per-class. Per-class allocators optimize for allocation of the same type (or size) of object by eliding size checks and keeping a freelist with objects only of the specific type. They implement the same API as malloc and free, i.e., they provide individual object allocation and deletion, but optimize only for one size or type.

Region. Regions allocate objects by incrementing a pointer into large chunks of memory (see Figure 5.2 for an example). Programmers can only delete regions in their entirety. Allocation and freeing are thus as fast as possible. A region-based memory manager includes a freeAll function that deletes all memory in one operation and includes support for multiple allocation areas that may be managed independently. Regions reduce bookkeeping burden on the programmer and reduce memory leaks, but do not allow individual objects to be deleted.

Two of the custom memory managers in this survey are variants of regions: nested regions and obstacks. *Nested regions* support nested object lifetimes. Apache uses these to provide regions on a per-connection basis, with sub-regions for execution of user-provided code. Tearing down all memory associated with a connection requires

just one regionDelete call on the memory region.

An *obstack* is an extended version of a region-based memory manager that adds deletion of every object allocated after a certain object [86]. This extension supports object allocation that follows a stack discipline (hence the name, which comes from "object stack").

Custom pattern. This catch-all category refers to what is essentially a general-purpose memory manager optimized for a particular pattern of object behavior. For instance, 197.parser uses a fixed-size region of memory (in this case, 30MB) and allocates after the last block that is still in use by bumping a pointer. Freeing a block marks it as free, and if it is the last block, the allocator resets the pointer back to the new last block in use. This allocator is fast for 197.parser's stack-like use of memory, but if object lifetimes do not follow a stack-like discipline, it exhibits unbounded memory consumption.

We can see in Table 5.2 that our benchmarks constitute a broad sample of the design space of custom memory managers. The variety and widespread use of custom memory managers raise the following questions. What kinds of applications use custom memory managers? Which policies are most useful? Finally, which mechanisms have the most impact on runtime performance and space? In the next sections, we evaluate these custom memory managers in an effort to answer these questions.

5.3 Evaluating Custom Memory Managers

We gathered allocation statistics for our benchmarks in Tables 3.4 and 5.3, using our semantics emulator when required. Many of the general-purpose allocation benchmarks are

Benchmark Statistics						
Benchmark	Total objects	Max objects	Avg size	Total memory	Max in use	Mem. ops.
		in use	(in bytes)	(in bytes)	(in bytes)	(% runtime)
custom allocation						
197.parser	9,334,022	230,919	38	351,772,626	3,207,529	41.8%
boxed-sim	52,203	4,865	15	777,913	301,987	0.2%
c-breeze	5,090,805	2,177,173	23	118,996,917	60,053,789	17.4%
175.vpr	3,897	3,813	44	172,967	124,636	0.1%
176.gcc	9,065,285	2,538,005	54	487,711,209	112,753,774	6.7%
apache	149,275	3,749	208	30,999,123	754,492	0.1%
lcc	1,465,416	92,696	57	83,217,416	3,875,780	24.2%
mudlle	1,687,079	38,645	29	48,699,895	662,964	33.7%

Table 5.3: Statistics for our custom allocation benchmarks, replacing custom memory allocation by general-purpose allocation. We compute the runtime percentage of memory management operations with the default Windows allocator.

not allocation-intensive, but we include them for completeness. In particular, 181.mcf, 186.crafty, 252.eon and 254.gap allocate only a few objects over their entire lifetime, including one or more very large objects.

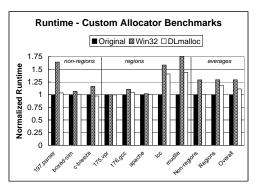
Certain trends appear from the data. In general, programs using general-purpose memory managers spend relatively little time in the memory manager (on average, around 3%), while programs using custom memory managers spend on average 16% of their time in memory operations. Programs that use custom memory managers also tend to allocate many small objects. This kind of allocation behavior stresses the memory manager, and demonstrates that programmers who use custom memory managers were generally correct in pinpointing the memory manager as a significant factor in the performance of their applications.

5.3.1 Evaluating Regions

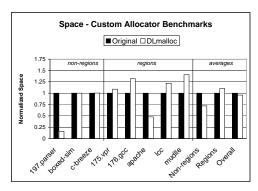
While we have identified four custom memory management policies (same API, regions, nesting, and multiple areas), regions are unique in requiring the programmer to tailor their program to their choice of allocation policy.⁶ By using regions, programmers give up the ability to delete individual objects. When all objects in a region die at the same time, this restriction does not affect memory consumption. However, the presence of just one live object ties down an entire region, potentially leading to a considerable amount of wasted memory. We explore the impact on memory consumption of this inability to reclaim dead objects in Section 5.4.3.

We do not undertake the rewriting of region-based programs like lcc or Apache (60K – 100K lines of code) to use explicit object deallocation, which requires considerable application expertise and is very time-intensive. Instead, we measure the impact of using regions by using a binary instrumentation tool we wrote using the Vulcan binary instrumentation system [76]. We link the programs with our emulator and instrument them using our tool to track both allocations and accesses to every heap object. When an object is actually deleted (explicitly by a free or by a region deletion), the tool outputs a record indicating when the object was last touched, in allocation time. We post-process the trace to compute the amount of memory the program would use if it had freed each individual object as soon as possible. This highly-aggressive freeing is not unrealistic, as we show below with measurements of programs using general-purpose memory managers.

⁶Nesting also requires a different programming style, but in our experience, nesting only occurs in conjunction with regions.



(a) Normalized runtimes (smaller is better). Custom memory managers often outperform the Windows allocator, but the Lea allocator matches or exceeds the performance of most of the custom memory managers.



(b) Normalized space (smaller is better). We omit the Windows allocator because we cannot directly measure its space consumption. Custom memory managers provide little space benefit and occasionally consume much more memory than generalpurpose memory managers.

Figure 5.3: Normalized runtime and memory consumption for our custom allocation benchmarks, comparing the original custom memory managers to the Windows and Lea allocators.

5.4 Results

In this section, we present our experimental results on runtime and memory consumption, evaluating the effectiveness of the mechanisms employed by the various custom memory managers. All runtimes are the best of three runs at real-time priority after one warm-up run; variation was less than one percent. We executed these programs on PC Platform 2 (see Section 3.2). We compare the custom memory managers to the Windows XP allocator, which we refer to in the graphs as "Win32", to version 2.7.0 of Doug Lea's memory manager, which we refer to as "DLmalloc."

5.4.1 Runtime Performance

To compare runtime performance of custom allocation to general-purpose allocation, we simply reroute custom memory manager calls to the general-purpose memory manager, using the emulator described in Section 5.1.1 when needed. For this study, we compare custom memory managers to the Windows XP allocator, and version 2.7.0 of the Lea allocator.

In Figure 5.3(a), the second bar shows that the Windows allocator degrades performance considerably for most programs. In particular, 197.parser and mudlle run more than 60% slower when using the Windows allocator than when using the original custom memory manager. Only boxed-sim, 175.vpr, and Apache run less than 10% slower when using the Windows allocator. These results, taken on their own, would more than justify the use of custom memory managers for most of these programs.

However, the picture changes when we look at the third bar, showing the results of replacing the custom memory managers with the Lea allocator (DLmalloc). For six of the eight applications, the Lea allocator provides nearly the same performance as the original custom memory managers (less than 2% slower on average). The Lea allocator actually slightly improved performance for C-Breeze when we turned off STL's internal custom memory managers. Only two of the benchmarks, lcc and mudlle, still run much faster with their region-based custom memory managers than with the Lea allocator. This result shows that a state-of-the-art general-purpose memory manager eliminates most of the performance advantages of custom memory managers.

5.4.2 Memory Consumption

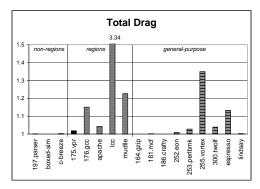
We measured the memory consumed by the various memory managers by running the benchmarks linked with a slightly modified version of the Lea allocator. We modified the sbrk and mmap emulation routines to keep track of the high water mark of memory consumption. We were unable to include the Windows XP allocator in this study because it

does not provide an equivalent way to keep track of memory consumption.

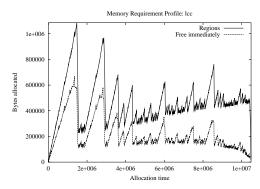
Figure 5.3(b) shows our results for memory consumption, which are quite mixed. Neither custom memory managers nor the Lea allocator consistently yield a space advantage. 176.gcc allocates many small objects, so the per-object overhead of the Lea allocator (8 bytes) leads to increased memory consumption. Despite its overhead, the Lea allocator often matches or *reduces* memory consumption, as in 197.parser, boxed-sim, C-breeze and Apache. The results for boxed-sim and C-breeze are to be expected. These benchmarks use per-class allocators, which allocate the same amount of memory as the original allocator. The custom memory manager in 197.parser allocates from a fixed-sized chunk of memory (a compile-time constant, set at 30MB), while the Lea allocator uses just 15% of this memory. Worse, this custom memory manager is brittle; requests beyond the fixed limit result in program termination. Apache's region allocator is less space-efficient than our emulator, accounting for the difference in space consumption.

Of the two allocators implicitly or explicitly intended to reduce memory consumption, 176.gcc's obstacks achieves its goal, saving 32% of memory compared to the Lea allocator, while 175.vpr's provides only an 8% savings. Custom allocation does not necessarily provide space advantages over the Lea allocator, which is consistent with our observation that programmers generally do not use custom allocation to reduce memory consumption.

Our results show that most custom memory managers achieve neither performance nor space advantages. However, region-based allocators can provide both advantages (see lcc and mudlle). These space advantages are somewhat misleading. While the Lea allocator adds a fixed overhead to each object, regions can tie down arbitrarily large amounts of memory because programmers must wait until all objects are dead to free their region. In the next section, we measure this hidden space cost of using the region interface.



(a) Drag statistics for applications using generalpurpose memory allocation (average 1.1), nonregions (average 1.0) and region custom memory managers (average 1.6, 1.1 excluding lcc).



(b) Memory requirement profile for lcc. The top curve shows memory required when using regions, while the bottom curve shows memory required when individual objects are freed immediately.

Figure 5.4: The effect on memory consumption of not immediately freeing objects. Programs that use region allocators are especially draggy. Lcc in particular consumes up to 3 times as much memory over time as required and 63% more at peak.

5.4.3 Evaluating the Memory Consumption of Region Allocation

Using the binary instrumentation tool we describe in Section 5.3.1, we obtained two curves over allocation time [46] for each of our benchmarks: memory consumed by the region allocator, and memory required when dead objects are freed immediately after their last access. Dividing the areas under these curves gives us *total drag*, a measure of the average ratio of heap sizes with and without immediate object deallocation. A program that immediately frees every dead object thus has the minimum possible total drag of 1. Intuitively, the higher the drag, the further the program's memory consumption is from ideal.

Figure 5.4(a) shows drag statistics for a wide range of benchmarks, including programs using general-purpose memory managers. Programs using non-region custom memory managers have minimal drag, as do the bulk of the programs using general-purpose allocation, indicating that programmers tend to be aggressive about reclaiming memory. The drag results for 255.vortex show either that some programmers are not so careful, or

that some programming practices may preclude aggressive reclamation. The programs with regions consistently exhibit more drag, including 176.gcc (1.16), and mudlle (1.23), and lcc has very high drag (3.34). For lcc, this drag corresponds to an average of three times more memory consumed than required.

In many cases, programmers are more concerned with the peak memory (footprint) consumed by an application rather than the average amount of memory over time. Table 5.4 shows the footprint when using regions compared to immediately freeing objects after their last reference. The increase in peak caused by using regions ranges from 6% for 175.vpr to 63% for lcc, for an average of 23%. Figure 5.4(b) shows the memory requirement profile for lcc, demonstrating how regions influence memory consumption over time. These measurements confirm the hypothesis that regions can lead to substantially increased memory consumption.

Peak memory						
Benchmark	With regions	Immediate free	% Increase			
175.vpr	131,274	123,823	6%			
176.gcc	67,117,548	56,944,950	18%			
apache	564,440	527,770	7%			
lcc	4,717,603	2,886,903	63%			
mudlle	662,964	551,060	20%			
Average			23%			

Table 5.4: Peak memory (footprint) for region-based applications, in bytes. Using regions leads to an increase in footprint from 6% to 63% (average 23%).

5.5 Discussion

We have shown that performance frequently motivates the use of custom memory managers and that they do not provide the performance they promise. Below we offer some explanations of why programmers used custom memory managers to no effect.

Recommended practice

One reason that we believe programmers use custom memory managers to improve performance is because it is recommended by so many influential practitioners and because of the perceived inadequacies of system-provided memory managers. Examples of this use of allocators are the per-class allocators used by boxed-sim and lcc.

Premature optimization

During software development, programmers often discover that custom allocation outperforms general-purpose allocation in micro-benchmarks. Based on this observation, they may put custom allocators in place, but allocation may eventually account for a tiny percentage of application runtime. Further, replacing the general-purpose memory manager is easy and so appears to be an attractive target for optimization.

Drift

In at least one case, we suspect that programmers initially made the *right* decision in choosing to use custom allocation for performance, but that their software evolved and the custom memory manager no longer has a performance impact. The obstack allocator used by 176.gcc performs fast object reallocation, and we believe that this made a difference when parsing dominated runtime, but optimization passes now dominate 176.gcc's runtime.

Improved competition

Finally, the performance of general-purpose memory managers has continued to improve over time. Both the Windows and Lea allocators are optimized for good performance for a number of programs and therefore work well for a wide range of allocation behaviors. For instance, these memory managers perform quite well when there are many requests for objects of the same size, rendering per-class custom allocators superfluous (including those used by the Standard Template Library). While there certainly will be programs with unusual allocation patterns that might lead these allocators to perform poorly, we suspect that such programs are increasingly rare. We feel that programmers who find their system allocator to be inadequate should first try using a high-quality general-purpose memory manager like the Lea allocator, and carefully examine performance before considering spending time writing a custom memory manager.

5.6 Conclusions

Despite the widespread belief that custom memory managers should be used in order to improve performance, we come to a different conclusion. In this chapter, we examine eight benchmarks using custom memory managers, including the Apache web server and several applications from the SPECint2000 benchmark suite. We find that the Lea memory manager is as fast as or even faster than most custom memory managers. The exceptions are region-based memory managers, which often outperform general-purpose memory management.

The results in this chapter indicate that, for many applications, a good general-purpose memory manager can provide excellent performance. However, programmers who use region-based memory managers may achieve both performance and software engineering benefits. We show in the next chapter how to capture the benefits of both regions and general-purpose memory management in a hybrid memory manager called *reap* that is especially well-suited for certain types of server applications, including Apache. In Chapter 7, we show that current general-purpose memory managers do not provide satisfactory performance for applications running on multiprocessors, and present our solution.

Chapter 6

Memory Management for Servers

In the previous chapter, we describe region-based custom allocators that some applications use to improve performance. However, server applications (e.g., Apache, a public-domain web server) use regions primarily because they need additional memory management support beyond that provided by the general-purpose memory manager. These applications benefit from *sandboxing*, isolating the memory spaces of separate threads, in order to reduce the likelihood of one thread accidentally or maliciously overwriting another thread's data. More importantly, server applications need support for connection (or transaction) *teardown*. When a connection is terminated or fails, the server must be able to tear down all memory associated with the connection. By associating separate regions with every connection or transaction, the programmer can achieve sandboxing and rapid teardown. In addition, regions can also provide higher performance than general-purpose memory managers. However, regions force the programmer to retain all memory associated with a region until the last object in the region dies [29, 30, 37, 63, 77]. Beyond causing drag (see Section 5.4.3), this limitation has serious software engineering implications that pre-

vent common memory usage paradigms for server applications, which we describe in detail below.

The rest of this chapter is organized as follows. First, we discuss the drawbacks of regions. We then present a generalization of regions and heaps we call *reaps*. We show that our implementation of reaps provides the performance and semantics of regions while allowing programmers to delete individual objects. We do not undertake the addition of individual object deletion calls to existing region-based programs because it requires both application expertise and a considerable investment of time. However, we show that reaps nearly match the speed of regions when used in the same way, and provide important additional semantics and generality. We argue that reaps provide a reusable library solution for region allocation with competitive performance, the potential for reduced memory consumption, and greater memory management flexibility than regions. We compare reaps to previous allocators with region-like semantics in Section 6.4.3. We demonstrate reaps with a case study in Section 6.4.4, showing that reaps make it practical to incorporate standard malloc/free programs within Apache modules with only minor modifications.

6.1 Drawbacks of Regions

In Section 5.4.3, we show that the performance gains of regions (up to 44%) can come at the expense of excessive memory retention (up to 230%). More importantly, however, the inability to free individual objects within regions greatly complicates the programming of server applications like Apache which rely on regions to avoid resource leaks. Many programs cannot use regions because of their memory allocation patterns. If programs with intensive memory reuse, producer-consumer allocation patterns, or dynamic arrays were to use regions, they could consume very large or even unbounded amounts of mem-

ory. These limitations are a practical problem. For instance, the Apache API manages memory with regions ("pools") to prevent resource leaks. Programmers add functionality to Apache by writing *modules* compiled into the Apache server. Regions constrain the way programmers write modules and prevent them from using natural allocation patterns like producer-consumer. In general, programmers must rewrite applications that were written using general-purpose allocation. This restriction is an unintended consequence of the adoption of regions to satisfy Apache's needs of sandboxing, heap teardown, and high performance.

6.2 Desiderata

Ideally, we would like to combine general-purpose allocation with region semantics, allowing for multiple allocation areas that can be cheaply deleted en masse. This extension of region semantics with individual object deletion would satisfy the needs of applications like Apache while increasing their allocation pattern coverage. This interface comprises all of the semantics provided by the custom allocators we survey in Chapter 5 (excluding obstack deletion). A high-performance implementation would reduce the need for conventional regions and many other custom allocators. These are the goals of the allocator that we describe in the next section.

6.3 Reaps: Generalizing Regions and Heaps

We have designed and implemented a generalization of regions and general-purpose memory allocators (heaps) that we call *reaps*. Reaps provide a full range of region semantics, including nested regions, but also include individual object deletion. Figure 6.2(a) depicts

a lattice of API's, showing how reaps combine the semantics of regions and heaps. We provide a C-based interface to reap allocation, including operations for reap creation and destruction, clearing (freeing of every object in a reap without destroying the reap data structure), and individual object allocation and deallocation:

```
void reapCreate (void ** reap, void ** parent);
void reapFreeAll (void ** reap); // clear
void reapDestroy (void ** reap);
void * reapMalloc (void ** reap, size_t size);
void reapFree (void ** reap, void * object);
```

6.3.1 Design and Implementation

Our implementation of reaps, which we built using heap layers, includes both a region-like allocator and support for nested reaps. Reaps adapt to their use, behaving either like regions or like heaps. Initially, reaps behave like regions. They allocate memory by bumping a pointer through geometrically-increasing large chunks of memory (initially 8K), which they thread onto a doubly-linked list. Unlike regions, however, we add object headers to every allocated object. These headers ("boundary tags") contain metadata that allow the object to be subsequently managed by a heap. Reaps act in this region mode until a call to reapFree deletes an individual object. Reaps place freed objects onto an associated heap. Subsequent allocations from that reap use memory from the heap until it is exhausted, at which point we revert to region mode. An example of reap allocation appears in Figure 6.1 (contrast this example with region allocation, shown in Figure 5.2).

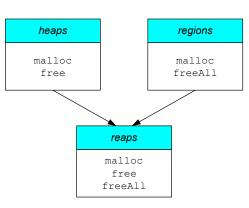
Figure 6.2(b) depicts the design of reaps in graphical form, using Heap Layers. Memory requests (malloc and free) come in from below and proceed upwards through the class hierarchy. We adapt LeaHeap, a heap layer that approximates the behavior of

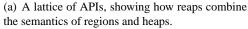
Figure 6.1: An example of reap allocation and deallocation. Reaps add metadata to objects allocated from regions so that they can be freed onto a heap, where they are available for reuse.

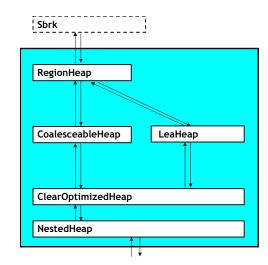
the Lea allocator, in order to take advantage of its high speed and low fragmentation. In addition, we wrote three new layers: NestedHeap, ClearOptimizedHeap, and RegionHeap.

The first layer, NestedHeap, provides support for nesting of heaps. The second layer, ClearOptimizedHeap, optimizes for the case when no memory has yet been freed by allocating memory very quickly by bumping a pointer and adding necessary metadata. ClearOptimizedHeap takes two heaps as arguments and maintains a boolean flag, nothingOnHeap, which is initially true. While this flag is true, ClearOptimizedHeap allocates memory from its first argument, bumping a pointer and adding per-object metadata as a side effect of allocating through CoalesceableHeap. We require this header information so that we can subsequently free this memory onto a heap. Bypassing the LeaHeap for the initial allocation of memory has little impact on general-purpose memory allocation, speeding up only the initial allocation of heap items, but it dramatically improves the performance of region allocation. When an object is freed, nothingOnHeap is set to false. ClearOptimizedHeap then allocates memory from its second heap. When the heap is exhausted, or when the region is deleted, the nothingOnHeap flag is reset to true.

The last layer, RegionHeap, maintains a linked list of allocated objects and provides a region deletion operation (clear()) that iterates through this list and frees the objects.







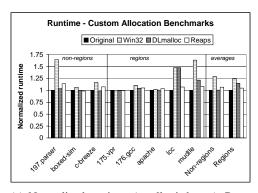
(b) A diagram of the heap layers that comprise our implementation of reaps. Reaps adapt to their use, acting either like regions or heaps (see Section 6.3).

Figure 6.2: A description of the API and implementation of reaps.

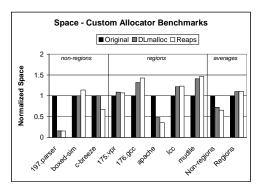
We use the RegionHeap layer to manage memory in geometrically-increasing chunks of at least 8K, making reapFreeAll efficient.

6.4 Results

In this section, we present our experimental results on runtime and memory consumption for reaps. All runtimes are the best of three runs at real-time priority after one warm-up run; variation was less than one percent. All programs were run on Platform 2 (see Section 3.2). We compare reaps to the Windows XP memory allocator, which we refer to in the graphs as "Win32", to version 2.7.0 of Doug Lea's allocator, which we refer to as "DLmalloc."



(a) Normalized runtimes (smaller is better). Reaps are almost as fast as or faster than most of the custom memory managers. In particular, reaps nearly match the performance of region-based custom memory managers.



(b) Normalized space (smaller is better). We omit the Windows allocator because we cannot directly measure its space consumption. Reaps generally consume less memory than non-region custom memory managers and more than region-based memory managers.

Figure 6.3: Normalized runtime and memory consumption for our custom allocation benchmarks, comparing the original allocators to the Windows and Lea allocators and to reaps.

6.4.1 Runtime Performance

As in Section 5.4.1, we compare runtime performance of allocators simply by rerouting custom memory manager calls to reaps, using region emulation when needed. For this study, we compare reaps to the Windows XP memory manager and to version 2.7.0 of the Lea allocator. For the non-region applications and 176.gcc, we use reaps as a substitute for malloc and free (with region emulation for 176.gcc). For the remaining benchmarks, we use reaps as a direct replacement for regions.

The fourth bar in Figure 5.3(a) shows the results for reaps. The results show that even when reaps are used as a general-purpose allocator, which is not their intended role, they perform quite well, nearly matching the Lea allocator for all but 197.parser and c-breeze. However, for the two remaining benchmarks (lcc and mudlle), reaps nearly match the performance of the original custom allocators, running under 8% slower (as compared with the Lea allocator, which runs 21–47% slower). These results show that reaps achieve

performance comparable to region-based allocators while providing the flexibility of individual object deletion.

6.4.2 Memory Consumption

As in Chapter 5, we measure the memory consumed by the various memory allocators by running the benchmarks, with custom allocation, the Lea allocator and with reaps, all linked with a slightly modified version of the Lea allocator. We modify the sbrk and mmap emulation routines to keep track of the high water mark of memory consumption. We do not include the Windows XP allocator because it does not provide an equivalent way to keep track of memory consumption.

Figure 5.3(b) shows our results for memory consumption. On average, reaps consume less memory than non-region custom memory managers and somewhat more than region-based memory managers. The per-object overhead of reaps (8 bytes) leads to increased memory consumption in applications that allocate many small objects, like 176.gcc. Despite this overhead, reaps often *reduce* memory consumption, as in 197.parser, c-breeze and Apache. On the other hand, our use of geometrically-increasing chunk sizes in reaps causes increased memory consumption for mudlle.

6.4.3 Experimental Comparison to Previous Work

In Figure 6.4, we present results comparing reaps to the previous allocators that provide similar semantics (see Section 2.3). Windows Heaps are a Windows-specific interface providing multiple (but non-nested) heaps, and Vmalloc is a custom allocation infrastructure that provides the same functionality. We present results for lcc and mudlle, which are the most allocation intensive of our region benchmarks. Using Windows Heaps in place of

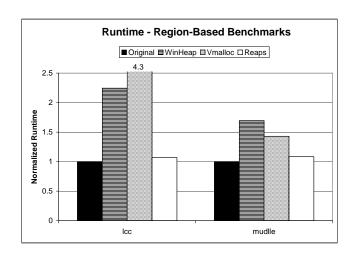


Figure 6.4: Normalized runtimes (smaller is better). Reaps are almost as fast as the original custom allocators and much faster than previous allocators with similar semantics.

regions makes lcc take twice as long, and makes mudlle take almost 68% longer to run. Using Vmalloc slows execution for lcc by four times and slows mudlle by 43%. However, reaps slow execution by just under 8%, showing that reaps are the best implementation of this functionality of which we are aware.

6.4.4 Reap in Apache

As a case study, we built a new Apache module to demonstrate the space consumption advantages provided by allowing individual object deletion within a region allocation framework. Using Apache's module API [73], we incorporated bc, an arbitrary-precision mathematics language [58] that uses malloc/free. Apache implements its own pool (region) API, including pool allocation, creation, and destruction (ap_palloc, ap_pool_create, and ap_pool_destroy). We reroute these calls to use reap (reapMalloc, reapCreate, and reapDestroy) and add a ap_pfree call routed to reapFree, thus enabling Apache modules to utilize the full range of reap functionality. In this way, all existing Apache mod-

ules use reap, but naturally do not take advantage of individual object deletion.

Using preprocessor directives, we redefined the calls to the malloc and free in bc to ap_palloc and ap_pfree. This required a modification of just 20 lines out of 8,000 lines total in bc. We then incorporated bc into a module called mod_bc. Using this module, clients can execute bc programs directly within Apache, while benefiting from the usual memory leak protection provided by pools. We then compared memory consumption with and without ap_pfree on a few test cases. For example, computing the 1000th prime consumes 7.4 megabytes of memory without ap_pfree. With ap_pfree, this calculation consumes only 240 kilobytes.

This experiment shows that we can have the best of both approaches. The reap functionality prevents memory leaks and offers module protection, as does the region interface currently in Apache, and furthermore, Reaps enable a much richer range of application memory usage paradigms with minor changes to existing programs. Reaps make it practical to use standard malloc/free programs within Apache modules with only minor modifications.

6.5 Conclusion

In this chapter, we show that regions can come at an increased cost in memory consumption and do not support common programming idioms. With our implementation of reaps, we demonstrate a memory allocator that provides region performance and extended region semantics. Using reaps imposes a runtime penalty from 0% to 8% compared to the original region-based allocators. In addition, reaps provide a more flexible interface than regions that permits programmers to reclaim unused memory. We believe that, for most applications, the greater flexibility of reaps justifies their small overhead. However, reaps are not a

panacea. In particular, reaps do not address the particular needs of applications running on multiprocessors, which we discuss in the next chapter.

Chapter 7

Scalable Concurrent Memory

Management

While the general-purpose and custom allocators we have described so far are suitable for single-threaded applications, they do not provide effective support for multithreaded applications running on multiprocessors. In this chapter, we discuss general-purpose memory allocation for multithreaded applications, describe problems with existing memory allocators, and present Hoard¹, a fast, scalable allocator that largely avoids false sharing and is memory efficient.

Parallel, multithreaded programs are becoming increasingly prevalent. These applications include application servers, terminal servers, web servers, database managers, news servers, as well as more traditional parallel applications such as scientific applications. For these applications, high performance is critical. They are generally written in C or C++

¹Our work on Hoard is not based on heap layers, which we developed later. However, we have recently developed a version of Hoard using heap layers that outperforms the version we describe while sharing all its other characteristics.

to run efficiently on modern shared-memory multiprocessor servers. Many of these applications make intensive use of dynamic memory allocation. Unfortunately, the memory allocator is often a bottleneck that severely limits program scalability on multiprocessor systems [10, 48].

Existing allocators suffer from problems that include poor performance and scalability, and heap organizations that introduce false sharing. Worse, many allocators exhibit a dramatic increase in memory consumption when confronted with a producer-consumer pattern of object allocation and freeing. This increase in memory consumption can range from a factor of P (the number of processors) to unbounded memory consumption. These problems combine and often result in allocators that prevent applications from scaling on multiprocessors. For instance, British Telecom reports that for a proprietary middleware application, increasing the number of CPUs in their server from 1 to 6 reduced throughput from 500 orders per hour to 300 orders per hour. Replacing the default Solaris memory allocator with Hoard raised throughput to over 1,600 orders per hour [84].

In order to achieve scalable and memory-efficient memory allocator performance, all of the following features are required:

Speed. A memory allocator should perform memory operations (i.e., malloc and free) about as fast as a state-of-the-art serial memory allocator. This feature guarantees good allocator performance even when a multithreaded program executes on a single processor.

Scalability. As the number of processors in the system grows, the performance of the allocator must scale linearly with the number of processors to ensure scalable application performance.

False sharing avoidance. The allocator should not introduce false sharing of cache lines in which threads on distinct processors inadvertently share data on the same cache line.

Low fragmentation. We define *fragmentation* as the maximum amount of memory allocated from the operating system divided by the maximum amount of memory required by the application. Excessive fragmentation can degrade performance by causing poor data locality, leading to paging.

Certain classes of memory allocators (described in Sections 7.1.2 and 7.9) exhibit a special kind of fragmentation that we call **blowup**. Intuitively, blowup is the increase in memory consumption caused when a concurrent allocator reclaims memory freed by the program but fails to use it to satisfy future memory requests. We define blowup as the maximum amount of memory allocated by a given allocator divided by the maximum amount of memory allocated by an ideal uniprocessor allocator. As we show in Section 7.1.2, the common producer-consumer programming idiom can cause blowup. In many allocators, blowup ranges from a factor of P (the number of processors) to unbounded memory consumption (the longer the program runs, the more memory it consumes). Such a pathological increase in memory consumption can be catastrophic, resulting in premature application termination due to exhaustion of swap space.

We have developed an allocator called Hoard that enables parallel multithreaded programs to achieve scalable performance on shared-memory multiprocessors [10]. Hoard achieves this result by simultaneously solving all of the above problems. In particular, Hoard solves the blowup and false sharing problems, which, as far as we know, have never been addressed in the literature. As we demonstrate, Hoard also achieves nearly zero synchronization costs in practice.

Hoard maintains per-processor heaps and one global heap. When a per-processor heap's usage drops below a certain fraction, Hoard transfers a large fixed-size chunk of its memory from the per-processor heap to the global heap, where it is then available for reuse by another processor. We show that this algorithm bounds blowup and synchronization costs to a constant factor. This algorithm avoids false sharing by making it very unlikely a processor will allocate from the same cache line. Results on eleven programs demonstrate that Hoard scales linearly as the number of processors grows and that its fragmentation costs are low. On 14 processors, Hoard improves performance over the standard Solaris allocator by up to a factor of 60 and a factor of 18 over the next best allocator we tested. These features have led to its incorporation in a number of high-performance commercial applications, including chat and USENET servers [8] and a high-performance scientific code [21].

The remainder of this chapter is organized as follows. We describe the false sharing and blowup problems in previous work in Section 7.1. We describe the algorithms used in the Hoard allocator in Section 7.2, provide a summary of analytical results in Section 7.3, and demonstrate Hoard's scalable performance empirically in Section 7.6. In Section 7.9, we contrast Hoard with previous work, placing these into a taxonomy of memory allocators, focusing on speed, scalability, false sharing, and fragmentation.

7.1 Motivation

In this section, we focus special attention on the issues of allocator-induced false sharing of heap objects and blowup to motivate our work. As we show in Section 7.6, these issues must be addressed to achieve efficient memory allocation for scalable multithreaded applications but have been neglected in the memory allocation literature.

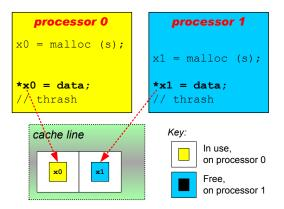


Figure 7.1: An example of allocator-induced false sharing of heap objects. The boxes correspond to allocated objects: the inside color reflects the allocating processor, and the outside color reflects the processor on which the freed object resides. Here the allocator parceled out one cache line to two processors (*actively-induced* false sharing), resulting in cache thrashing.

7.1.1 Allocator-Induced False Sharing of Heap Objects

False sharing occurs when multiple processors share words in the same cache line without actually sharing data and is a notorious cause of poor performance in parallel applications [42, 47, 78]. Allocators can cause false sharing of heap objects by dividing cache lines into a number of small objects that distinct processors then write. A program may introduce false sharing by allocating a number of objects within one cache line and passing an object to a different thread. It is thus impossible to completely avoid false sharing of heap objects unless the allocator pads out memory requests to the size of a cache line. However, no user-level allocator we know of pads memory requests to the size of a cache line, and with good reason; padding could cause a dramatic increase in memory consumption (for instance, objects would be padded to a multiple of 64 bytes on a SPARC) and thus significantly degrade spatial locality and cache utilization.

Unfortunately, an allocator can actively induce false sharing even on objects that

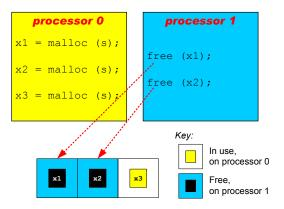


Figure 7.2: This figure demonstrates how *pure private heaps* allocators can exhibit unbounded memory consumption. Processor 0 allocates objects that processor 1 frees. However, processor 0 cannot reclaim the memory on processor 1, and so *s* bytes "leak" on every iteration.

the program does not pass to different threads. Malloc can introduce active false sharing by satisfying memory requests by different threads from the same cache line. For instance, single-heap allocators can give many threads parts of the same cache line. Figure 7.1 demonstrates this splitting of cache lines, leading to false sharing. Here, the allocator divides a cache line into 8-byte chunks. The allocator gives each processor one chunk in turn, generating false sharing because both are on the same cache line.

Allocators may also *passively induce* false sharing. Passive false sharing occurs when free allows a future malloc to produce false sharing. If a *program* introduces false sharing by spreading the pieces of a cache line across processors, the allocator may then passively induce false sharing after a free by letting each processor reuse pieces it freed, which then leads to false sharing.

7.1.2 Blowup

Many previous allocators suffer from blowup. As we show in Section 7.3, Hoard keeps blowup to a constant factor. To the best of our knowledge, papers in the literature do not address this problem, and many existing concurrent allocators suffer from a blowup problem. The worst of these is the *pure private heaps* algorithm, used by the Cilk and STL allocators [14, 65]. This memory manager reserves one heap for each processor: all memory allocations and frees are performed on the local heap. Except when objects are initially allocated, this approach eliminates heap contention.

Unfortunately, the pure private heaps algorithm can exhibit *unbounded* blowup: memory consumption can grow without bound, even though the memory required is fixed. Figure 7.2 shows how this blowup can occur. In this example, two processors are in a producer-consumer relationship. The producer thread allocates a block of memory and gives it to the consumer thread, which frees it. The processor that frees memory in a pure private heaps allocator keeps it. In this example, the consumer therefore owns all the freed memory, and the producer must keep acquiring memory. This program thus consumes more and more memory as it runs.

Other concurrent memory allocators suffer from a less dramatic but still serious blowup problem. *Private heaps with ownership* allocators return memory to the originating processor (e.g., Ptmalloc and LKmalloc [31, 49]). This approach avoids the unbounded blowup of pure private heaps allocators, but we show that it can cause memory consumption to grow linearly with P, the number of processors. Figure 7.3 demonstrates how such blowup can occur. Here the processors are in a round-robin producer-consumer relationship (processor $i \mod P$ allocates, processor $(i+1) \mod P$ frees). The program requires only s blocks, but the memory manager will allocate P*s blocks (s on all P heaps) because the

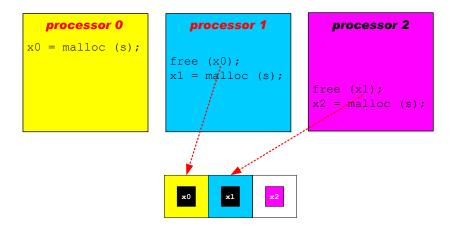


Figure 7.3: This figure demonstrates how *private heaps with ownership* allocators can exhibit a P-fold blowup in memory consumption, where a round-robin producer-consumer pattern spreads memory across the processors.

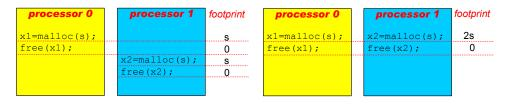


Figure 7.4: The effect of scheduling on memory consumption. When threads 1 and 2 are serialized, the maximum footprint is s. When the calls to malloc are concurrent, the maximum footprint is 2s.

ownership policy makes memory systematically unavailable for reuse.

This P-fold increase in memory consumption is a cause for concern. On 32-bit architectures, multiplying memory consumption by a factor of P can cause many programs to exhaust all available address space. A program that uses more than 128MB of memory could not run on a 16-processor machine. Further, the scheduling of multithreaded programs on multiple processors can cause these programs to require much more memory when run on one processor [14, 57]. Consider a program with 2 threads, as shown in Figure 7.4. Each thread allocates and frees s bytes. If these threads are serialized, the total memory required is s. However, if they execute on P processors and their calls to malloc

run concurrently, the memory requirement increases to P*s. If the allocator then multiplies this consumption by another factor of P, memory consumption can increase to P^2*s .

7.2 The Hoard Memory Allocator

Hoard can be viewed as an allocator that generally avoids false sharing and that trades increased (but bounded) memory consumption for reduced synchronization costs. It solves all the problems outlined above, and provides provable space and synchronization bounds.

Hoard augments per-processor heaps with a *global heap* that every thread may access (similar to Vee and Hsu [81]). Each thread can access only its heap and the global heap. We designate heap 0 as the global heap and heaps 1 through P as the per-processor heaps. In the implementation, we actually use 2P heaps (which does not alter our analytical results) in order to decrease the probability that concurrently-executing threads use the same heap; we use a simple hash function to map thread id's to per-processor heaps that can result in collisions. We need such a mapping function because in general there is not a one-to-one correspondence between threads and processors, and threads can be reassigned to other processors. On Solaris, however, we avoid collisions of heap assignments to threads by hashing on the light-weight process (LWP) id. The number of LWP's is usually set to the number of processors [51, 72], so each heap is generally used by no more than one LWP.

Hoard maintains usage statistics for each heap. These statistics are u_i , the amount of memory in use ("live") in heap i, and a_i , the amount of memory allocated by Hoard from the operating system held in heap i. Hoard allocates memory from the system in chunks we call **heap blocks**. Each heap block is an array of some number of blocks (objects) and contains a free list of its available blocks maintained in LIFO order to improve locality. All heap blocks are the same size (S), a multiple of the system page size. Hoard manages

objects larger than half the size of a heap block directly using the virtual memory system (i.e., Hoard allocates them via mmap and frees them using munmap). All of the blocks in a heap block are in the same size class. By using size classes that are a power of b apart (where b is greater than 1) and rounding the requested size up to the nearest size class, we bound worst-case *internal* fragmentation within a block to a factor of b. In order to reduce *external* fragmentation, we *recycle* completely empty heap blocks for re-use by any size class. For clarity of exposition, we assume a single size class in the discussion below.

7.2.1 Bounding Blowup

Each heap "owns" a number of heap blocks. When there is no memory available in any heap block on a thread's heap, Hoard obtains a heap block from the global heap if one is available. If the global heap is also empty, Hoard creates a new heap block by requesting virtual memory from the operating system and adds it to the thread's heap. Hoard does not currently return empty heap blocks to the operating system. It instead makes these heap blocks available for reuse.

Hoard moves heap blocks from a per-processor heap to the global heap when the per-processor heap crosses the *emptiness threshold*: i.e., more than f, the *empty fraction*, of its blocks are not in use $(u_i < (1-f)a_i)$, and there are more than some number K of heap blocks' worth of free memory on the heap $(u_i < a_i - K * S)$. As long as a heap is not more than f empty, and contains K or fewer heap blocks, Hoard will not move heap blocks from a per-processor heap to the global heap. Whenever a per-processor heap does cross the emptiness threshold, Hoard transfers one of its heap blocks that is at least f empty to the global heap. Always removing such a heap block whenever we cross the emptiness threshold maintains the following invariant on the per-processor heaps: $(u_i \ge$

 $a_i - K * S$) \vee $(u_i \ge (1 - f)a_i)$. When we remove a heap block, we reduce u_i by at most (1 - f)S but reduce a_i by S, thus restoring the invariant. Maintaining this invariant bounds blowup to a constant factor, as we show in Section 7.3. We evaluate the sensitivity of Hoard to the choice of empty fraction in Section 7.8.3.

Hoard finds f-empty heap blocks in constant time by dividing heap blocks into a number of bins that we call "fullness groups". Each bin contains a doubly-linked list of heap blocks that are in a given fullness range (e.g., all heap blocks that are between 3/4 and completely empty are in the same bin). Hoard moves heap blocks from one group to another when appropriate, and always allocates from the fullest heap blocks. In an effort to improve locality, we order the heap blocks within a fullness group using a move-to-front heuristic². Whenever we free a block in a heap block, we move the heap block to the front of its fullness group. If we then need to allocate a block, we will be likely to reuse a heap block that is already in memory; because we maintain the free blocks in LIFO order, we are also likely to reuse a block that is already in cache.

7.2.2 Example

Figure 7.5 illustrates, in simplified form, how Hoard manages heap blocks. For simplicity, we assume there are two threads and heaps (thread i maps to heap i). In this example, the empty fraction f is 7/8 and K is 0. Initially, all heaps are empty.

When thread 1 allocates $\times 1$, Hoard allocates a new heap block and assigns it to heap 1. The top left panel shows the heaps after thread 1 allocates $\times 1$ through $\times 8$. The second panel (upper right), shows the state of the heaps after thread 1 has freed $\times 1$ through $\times 7$. The free of $\times 8$ in the third panel causes heap 1 to cross the emptiness threshold, resulting

²We have not experimentally measured the impact of this heuristic on cache locality.

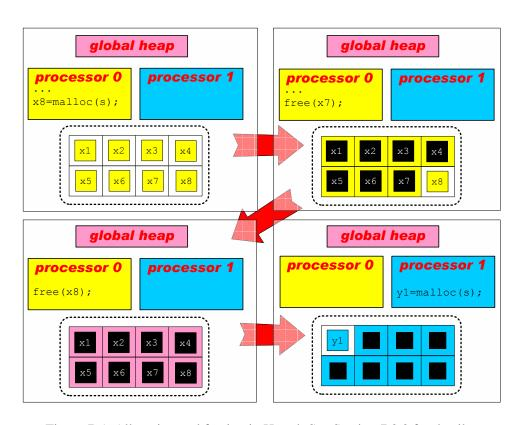


Figure 7.5: Allocation and freeing in Hoard. See Section 7.2.2 for details.

in a transfer of ownership of the empty heap block to the global heap. In the fourth panel, thread 2's call to malloc causes Hoard to transfer the heap block from the global heap to thread 2's heap.

7.2.3 Avoiding False Sharing

Hoard uses the combination of heap blocks and multiple heaps described above to avoid most active and passive false sharing. Only one thread may allocate from a given heap block since only one heap owns a heap block at any time. When multiple threads make simultaneous requests for memory, the requests will always be satisfied from different heap blocks, avoiding actively induced false sharing. When a program deallocates a block of memory, Hoard returns the block to its heap block. This coalescing prevents multiple threads from reusing pieces of cache lines that were passed to these threads by a user program, avoiding passively-induced false sharing.

While this strategy greatly reduces allocator-induced false sharing, it cannot guarantee it will never cause false sharing. Because Hoard may move heap blocks from one heap to another, it is possible for two heaps to share cache lines. In practice, fortunately, heap block transfer is a relatively infrequent event – it occurs only when a per-processor heap drops below the emptiness threshold. We have observed that heap blocks released to the global heap are usually completely empty, eliminating the possibility of false sharing. A simple mechanism to prevent false sharing altogether prohibits allocation from partially-allocated cache lines in transferred heap blocks. This mechanism provably avoids all allocator-induced false sharing of heap objects, but is not currently implemented in Hoard.

```
1. If sz > S/2, allocate the heap block from the OS
      and return it.
2. i := \text{hash}(\text{the current thread}).
3. Lock heap i.
4. Scan heap i's list of heap blocks from most full to least
      (for the size class corresponding to sz).
    If there is no heap block with free space,
      Check heap 0 (the global heap) for a heap block.
6.
7.
      If there is none,
8.
           Allocate S bytes as heap block s
             and set the owner to heap i.
9.
      Else,
10.
           Transfer the heap block s to heap i.
11.
           u_0 := u_0 - s.u
12.
           u_i := u_i + s.u
           a_0 := a_0 - S
13.
14.
           a_i := a_i + S
15. u_i := u_i + sz.
16. s.u := s.u + sz.
17. Unlock heap i.
18. Return a block from the heap block.
free (ptr)
    If the block is "large",
1.
2.
      Free the heap block to the operating system and return.
   Find the heap block s this block comes from and lock it.
4. Lock heap i, the heap block's owner.
5. Deallocate the block from the heap block.
6. u_i := u_i - \text{block size}.
7. s.u := s.u - block size.
8. If i = 0, unlock heap i and the heap block
      and return.
9. If u_i < a_i - K * S and u_i < (1 - f) * a_i,
      Transfer a mostly-empty heap block s1
10.
           to heap 0 (the global heap).
11.
      u_0 := u_0 + s1.u, u_i := u_i - s1.u
      a_0 := a_0 + S, a_i := a_i - S
12.
13. Unlock heap i and the heap block.
```

malloc (sz)

Figure 7.6: Pseudo-code for Hoard's malloc and free.

7.3 Analytical Results

In this section, we prove bounds on blowup and synchronization for Hoard. We first define some useful notation. Let A(t) and U(t) denote the *maximum* amount of memory allocated and in use by the program ("live memory") after memory operation t. Let a(t) and u(t) denote the *current* amount of memory allocated and in use by the program after memory operation t. We add a subscript for a particular heap (e.g., $u_i(t)$) and add a caret (e.g., $\hat{a}(t)$) to denote the sum for all heaps *except* the global heap.

7.4 Bounds on Blowup

We formally define the blowup for an allocator as its worst-case memory consumption divided by the ideal worst-case memory consumption for a serial memory allocator (a constant factor times its maximum memory required [61]):

Definition 1 blowup =
$$O(A(t)/U(t))$$
.

By maintaining no more than a constant fraction of unused memory on each heap and moving free memory to the global heap, we can prove the following theorem:

Theorem 1
$$A(t) = O(U(t) + P)$$
.

By the definition of blowup above, and assuming that P << U(t), Hoard's blowup is O((U(t)+P)/U(t)) = O(1). This result shows that Hoard's worst-case memory consumption is at worst a constant factor overhead that does not grow with the amount of memory required by the program. This result dramatically improves on the blowup for non-threshold allocators, which is O(P).

7.4.1 Proof

We make use of the following lemma:

Lemma 1
$$A(t) = \hat{A}(t)$$
.

This lemma holds because these quantities are maxima, and any memory in the global heap was originally allocated into a per-processor heap. Now we prove the bounded memory consumption theorem above (A(t) = O(U(t) + P)).

Proof. We restate the invariant from Section 7.2.1 that we maintain over all the perprocessor heaps: $(a_i(t) - K * S \le u_i(t)) \lor ((1 - f)a_i(t) \le u_i(t))$.

The first inequality is sufficient to prove the theorem. Summing over all P per-processor heaps gives us

$$\begin{array}{ll} \hat{A}(t) & \leq & \sum_{i=1}^{P} u_i(t) + P*K*S & \rhd \textit{def. of } \hat{A}(t) \\ \\ \leq & \hat{U}(t) + P*K*S & \rhd \textit{def. of } \hat{U}(t) \\ \\ \leq & U(t) + P*K*S. & \rhd \hat{U}(t) \leq U(t) \end{array}$$

Since by the above lemma
$$A(t) = \hat{A}(t)$$
, we have $A(t) = O(U(t) + P)$.

Because the number of size classes is constant, this theorem holds over all size classes. By the definition of blowup above, and assuming that P << U(t), Hoard's blowup is O((U(t)+P)/U(t))=O(1). This result shows that Hoard's worst case memory consumption is at worst a constant factor overhead that does not grow with the amount of memory required by the program.

Our discipline for using the empty fraction (f) enables this proof, so it is clearly a key parameter for Hoard. For reasons we describe and validate with experimental results in Section 7.8.3, Hoard's performance is robust with respect to the choice of f.

7.5 Bounds on Synchronization

We now analyze Hoard's worst-case and discuss expected synchronization costs. Synchronization costs come in two flavors: contention for a per-processor heap and acquisition of the global heap lock. We argue that the first form of contention is not a scalability concern, and that the second form is rare. Further, for common program behavior, the synchronization costs are low over most of the program's lifetime.

7.5.1 Per-processor Heap Contention

The worst-case contention for Hoard arises when one thread allocates memory from the heap and all other threads free it (thus all contending for the same heap lock). If an application allocates memory in such a manner and the amount of work between allocations is so low that heap contention is an issue, then the application itself is fundamentally unscalable. Even if heap access were to be completely independent, the application itself could only achieve a two-fold speedup, no matter how many processors are available.

Since we are concerned with providing a scalable allocator for scalable applications, we can bound Hoard's worst case for such applications, which occurs when pairs of threads exhibit producer-consumer behavior. Each malloc and each free will be serialized. Modulo context-switch costs, this pattern results in at most a two-fold slowdown. This slowdown is not desirable but it is scalable as it does not grow with the number of processors (as it does for allocators with one heap protected by a single lock).

It is difficult to establish an expected case for per-processor heap contention. In our own and others' experience with multithreaded applications [49], the allocating thread exclusively uses most of its dynamically-allocated memory, and only a small fraction of allocated memory is freed by another thread. We thus find and expect per-processor heap contention to be quite low.

7.5.2 Global Heap Contention

Global heap contention arises when heap blocks are first created, when heap blocks are transferred to and from the global heap, and when blocks are freed from heap blocks held by the global heap. We simply count the number of times the global heap's lock is acquired by each thread, to develop an upper bound on global heap contention. We analyze two cases: a growing phase and a shrinking phase. We show that worst-case synchronization for the growing phases is inversely proportional to the heap block size and the empty fraction. We show that the worst-case for the shrinking phase is expensive but only for a pathological case that is unlikely to occur in practice. Empirical evidence from Section 7.6 suggests that Hoard will incur low synchronization costs.

Two key parameters control the worst-case global heap contention while a perprocessor heap is growing: f, the empty fraction, and S, the size of a heap block. When a per-processor heap is growing, a thread can acquire the global heap lock at most k/(f*S/s) times for k memory operations, where s is the object size. Whenever the per-processor heap is empty, the thread will lock the global heap and obtain a heap block with at least f*S/s free blocks. If the thread then calls malloc k times, it will exhaust its heap and acquire the global heap lock at most k/(f*S/s) times.

When a per-processor heap is shrinking, a thread will first acquire the global heap

lock when the release threshold is crossed. The release threshold could then be crossed on every single call to free if every heap block is exactly f empty. Completely freeing each heap block in turn will cause the heap block to first be released to the global heap and every subsequent free to a block in that heap block will therefore acquire the global heap lock. Luckily, this pathological case is highly unlikely to occur since it requires an improbable sequence of operations: the program must systematically free (1-f) of each heap block and then free every block in a heap block in round-robin order.

For the common case, Hoard will incur *very low* contention costs for any memory operation. This situation holds when the amount of live memory remains within the empty fraction of the maximum amount of memory allocated (and when all frees are local). Johnstone [45] and Stefanović [71] show in their empirical studies of allocation behavior that for nearly every program they analyzed, the memory in use tends to vary within a range that is within a fraction of total memory currently in use, and this amount often grows steadily. Thus, in the steady state case, Hoard incurs no contention, and in gradual growth, Hoard incurs low contention.

7.6 Experimental Results

In this section, we investigate Hoard's performance experimentally. We performed experiments on uniprocessors and multiprocessors to demonstrate Hoard's speed, scalability, false sharing avoidance, and low fragmentation. We ran these on the dedicated 14-processor Sun Enterprise 5000 described in Table 3.2. In the experiments below, the size of a heap block S is 8K, the empty fraction f is 3/4, the number of heap blocks K that must be free for heap blocks to be released is 4, and the base of the exponential for size classes b is 1.2 (bounding internal fragmentation to 1.2).

multithreaded benchmarks			
threadtest	each thread repeatedly allocates		
	and then deallocates 100,000/P objects		
shbench [55]	each thread allocates and randomly frees		
	random-sized objects		
Larson [49]	simulates a server: each thread allocates		
	and deallocates objects, and then transfers		
	some objects to other threads to be freed		
active-false	tests active false sharing avoidance		
passive-false	tests passive false sharing avoidance		
BEMengine [21]	object-oriented PDE solver		
Barnes-Hut [1, 5]	n-body particle solver		

Table 7.1: Multithreaded benchmarks used in this chapter.

We compare Hoard (version 2.0.2) to the following single and multiple-heap memory allocators: *Solaris*, the default allocator provided with Solaris 7, *Ptmalloc* [31], the Linux allocator included in the GNU C library that extends a traditional allocator to use multiple heaps, and *MTmalloc*, a multiple heap allocator included with Solaris 7 for use with multithreaded parallel applications. (Section 7.9 includes extensive discussion of *Ptmalloc*, *MTmalloc*, and other concurrent allocators.) The latter two are the only publicly-available concurrent allocators of which we are aware for the Solaris platform (for example, *LKmalloc* is Microsoft proprietary and does not work under Solaris). We use the Solaris allocator as the baseline for calculating speedups.

To measure Hoard's performance and memory utilization for uniprocessor memory allocation, we ran several of the Memory-Intensive benchmarks (see Section 3.1.1). These include the following programs: *espresso*, an optimizer for programmable logic arrays; *Ghostscript*, a PostScript interpreter; and *LRUsim*, a locality analyzer. We chose these programs because they are allocation-intensive and have widely varying memory usage patterns. We used the same inputs for these programs as Wilson and Johnstone [46].

There is as yet no standard suite of benchmarks for evaluating multithreaded allocators. We know of no benchmarks that specifically stress multithreaded performance of server applications like web servers 3 and database managers. We chose benchmarks described in other papers and otherwise published: the *Larson* benchmark from Larson and Krishnan [49] and the *shbench* benchmark from MicroQuill, Inc. [55]. We use two multithreaded applications: *BEMengine* [21] and *barnes-hut* [1, 5], and we wrote some microbenchmarks of our own to stress different aspects of memory allocation performance (*threadtest*, *active-false*, *passive-false*). Table 7.1 describes all of the benchmarks. Table 7.3 includes their allocation behavior: fragmentation, maximum memory in use (U) and allocated (A), total memory requested, number of objects requested, and average object size.

7.6.1 Speed

Table 7.2 lists the uniprocessor runtimes for our applications when linked with Hoard and the Solaris allocator. Hoard causes a slight increase in the runtime of these applications (harmonic mean = 4.3%), but this loss is primarily due to its performance on *shbench*. Hoard performs poorly on *shbench* because *shbench* uses a wide range of size classes (spreading out objects across many heap blocks) but allocates very little memory (see Section 7.8.2 for more details). This distribution leads to poor temporal locality of access to the metadata managed within heap blocks. Excluding *shbench*, Hoard performs nearly identically to the Solaris allocator when running on one processor (harmonic mean = 0.5%). The longest-running application, *LRUsim*, runs almost 3% faster with Hoard. Hoard also performs well on *BEMengine* (10.3% faster than with the Solaris allocator), which allocates more memory

³Memory allocation becomes a bottleneck when most pages served are dynamically generated. Unfortunately, the SPECweb99 benchmark [70] performs very few requests for completely dynamically-generated pages (0.5%), and most web servers exercise dynamic memory allocation only when generating dynamic content.

program	runtin	change				
	Solaris	Hoard				
single	single-threaded benchmarks					
espresso	6.806	7.887	+15.9%			
Ghostscript	3.610	3.993	+10.6%			
LRUsim	1615.413	-2.9%				
multi	threaded be	nchmarks				
threadtest	16.549	15.599	-6.1%			
shbench	12.730	18.995	+49.2%			
active-false	18.844	18.959	+0.6%			
passive-false	18.898	18.955	+0.3%			
BEMengine	678.30	614.94	-10.3%			
Barnes-Hut	192.51	190.66	-1.0%			
harmonic mean			+4.3%			

Table 7.2: Uniprocessor runtimes for single- and multithreaded benchmarks.

Benchmark	Frag.	max used (U)	max alloc. (A)	total memory	# objects	avg.
applications	A/U			requested	requested	size
multithreaded benchmarks						
threadtest	1.24	1,068,864	1,324,848	80,391,016	9,998,831	8
shbench	3.17	556,112	1,761,200	1,650,564,600	12,503,613	132
Larson	1.22	8,162,600	9,928,760	1,618,188,592	27,881,924	58
BEMengine	1.02	599,145,176	613,935,296	4,146,087,144	18,366,795	226
Barnes-Hut	1.18	11,959,960	14,114,040	46,004,408	1,172,624	39

Table 7.3: Hoard fragmentation results and application memory statistics. We report fragmentation statistics for 14-processor runs of the multithreaded programs. All units are in bytes.

than any of our other benchmarks (nearly 600MB).

7.6.2 Scalability

In this section, we present our experiments to measure scalability. We measure *speedup* with respect to the Solaris allocator. These applications vigorously exercise the allocators as revealed by the large difference between the maximum in use and the total memory requested (see Table 7.3).

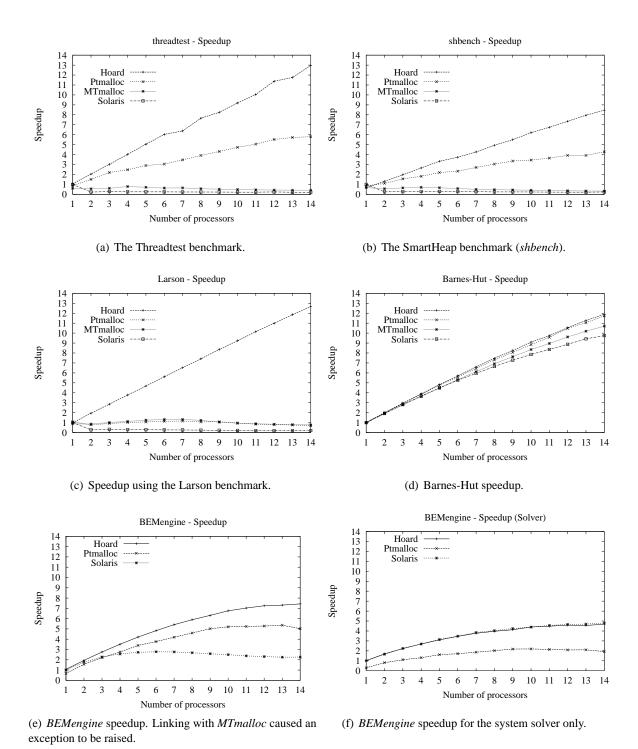


Figure 7.7: Speedup graphs.

Figure 7.7 shows that Hoard matches or outperforms all of the allocators we tested. The Solaris allocator performs poorly overall because serial single heap allocators do not scale. *MTmalloc* often suffers from a centralized bottleneck. *Ptmalloc* scales well only when memory operations are fairly infrequent (the *Barnes-Hut* benchmark in Figure 7.7(d)); otherwise, its scaling peaks at around 6 processors. We now discuss each benchmark in turn.

In *threadtest*, t threads do nothing but repeatedly allocate and deallocate 100,000/t 8-byte objects (the threads do not synchronize or share objects). As seen in Figure 7.7(a), Hoard exhibits linear speedup, while the Solaris and MTmalloc allocators exhibit severe slowdown. For 14 processors, the Hoard version runs 278% faster than the Ptmalloc version. Unlike Ptmalloc, which uses a linked-list of heaps, Hoard does not suffer from a scalability bottleneck caused by a centralized data structure.

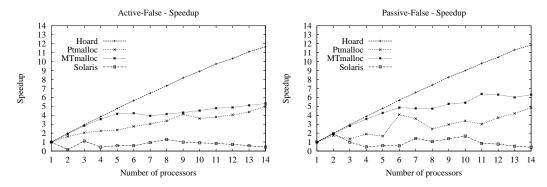
The *shbench* benchmark is available on MicroQuill's website and is shipped with the SmartHeap SMP product [55]. This benchmark is essentially a "stress test" rather than a realistic simulation of application behavior. Each thread repeatedly allocates and frees a number of randomly-sized blocks in random order, for a total of 50 million allocated blocks. The graphs in Figure 7.7(b) show that Hoard scales quite well, approaching linear speedup as the number of threads increases. The slope of the speedup line is less than ideal because the large number of different size classes hurts Hoard's raw performance. For 14 processors, the Hoard version runs 85% faster than the next best allocator (*Ptmalloc*). Memory usage in *shbench* remains within the empty fraction during the entire run so that Hoard incurs very low synchronization costs, while *Ptmalloc* again runs into its scalability bottleneck.

The intent of the *Larson* benchmark, due to Larson and Krishnan [49], is to simulate a workload for a server. A number of threads are repeatedly spawned to allocate and free

10,000 blocks ranging from 10 to 100 bytes in a random order. Further, a number of blocks are left to be freed by a subsequent thread. Larson and Krishnan observe this behavior (which they call "bleeding") in actual server applications, and their benchmark simulates this effect. The benchmark runs for 30 seconds and then reports the number of memory operations per second. Figure 7.7(c) shows that Hoard scales linearly, attaining nearly ideal speedup. For 14 processors, the Hoard version runs 18 times faster than the next best allocator, the *Ptmalloc* version. After an initial start-up phase, *Larson* remains within its empty fraction for most of the rest of its run (dropping below one-eighth empty only a few times over a 30-second run and over 27 million mallocs) and thus Hoard incurs very low synchronization costs. Despite the fact that *Larson* transfers many objects from one thread to another, Hoard performs quite well. All of the other allocators fail to scale at all, running slower on 14 processors than on one processor.

Barnes-Hut is a hierarchical n-body particle solver included with the Hood user-level multiprocessor threads library [1, 5], run on 32,768 particles for 20 rounds. This application performs a small amount of dynamic memory allocation during the tree-building phase. With 14 processors, all of the multiple-heap allocators provide a 10% performance improvement, increasing the speedup of the application from less than 10 to just above 12 (see Figure 7.7(d)). Hoard performs only slightly better than Ptmalloc in this case because this program does not exercise the allocator much. Hoard's performance is probably somewhat better simply because Barnes-Hut never drops below its empty fraction during its execution.

The *BEMengine* benchmark uses the solver engine from Coyote Systems' BEM-Solver [21], a 2D/3D field solver that can solve electrostatic, magnetostatic and thermal systems. We report speedup for the three mostly-parallel parts of this code (equation reg-



- duce false sharing.
- (a) Speedup for the active-false benchmark, which (b) Speedup for the passive-false benchmark, which fails to scale with memory allocators that actively in-fails to scale with memory allocators that passively or actively induce false sharing.

Figure 7.8: Speedup graphs that exhibit the effect of allocator-induced false sharing.

istration, preconditioner creation, and the solver). Figure 7.7(e) shows that Hoard provides a significant runtime advantage over Ptmalloc and the Solaris allocator (MTmalloc caused the application to raise a fatal exception)⁴. During the first two phases of the program, the program's memory usage dropped below the empty fraction only 25 times over 50 seconds, leading to low synchronization overhead. This application causes Ptmalloc to exhibit pathological behavior that we do not understand, although we suspect that it derives from false sharing. During the execution of the solver phase of the computation, as seen in Figure 7.7(f), contention in the allocator is not an issue, and both Hoard and the Solaris allocator perform equally well.

7.7 **False sharing**

We designed two test programs, active-false and passive-false, to induce active and passive false sharing to reveal the performance impact on the memory allocators. The active-false

⁴The author of BEMEngine confirms that its algorithms do not scale linearly (personal communication)

benchmark tests whether an allocator avoids actively inducing false sharing. Each thread allocates one small object, writes on it a number of times, and then frees it. The rate of memory allocation is low compared to the amount of work done, so this benchmark only tests contention caused by the cache coherence mechanism (cache ping-ponging) and not allocator contention. While Hoard scales linearly, showing that it avoids actively inducing false sharing, both *Ptmalloc* and *MTmalloc* only scale up to about 4 processors because they actively induce some false sharing. The Solaris allocator does not scale at all because it actively induces false sharing for nearly every cache line.

The *passive-false* benchmark tests whether an allocator avoids both passive and active false sharing by allocating a number of small objects in one thread and giving one to each other thread, which immediately frees the object. The benchmark then continues in the same way as the *active-false* benchmark. If the allocator does not coalesce the pieces of the cache line initially distributed to the various threads, it passively induces false sharing. Figure 7.8(b) shows that Hoard scales nearly linearly; the gradual slowdown after 12 processors is due to program-induced bus traffic. Neither *Ptmalloc* nor *MTmalloc* avoid false sharing here, but the cause could be either active or passive false sharing.

For the multithreaded benchmarks, we found that the number of objects that could have led to allocator-induced false sharing in Hoard (i.e., those objects already in a heap block acquired from the global heap) was always zero. In every case, when the perprocessor heap acquired heap blocks from the global heap, these heap blocks were empty. These results demonstrate that Hoard successfully avoids allocator-induced false sharing.

7.8 Fragmentation

We showed in Section 7.3 that Hoard has bounded blowup. In this section, we measure Hoard's average case fragmentation. We use a number of single- and multithreaded applications to evaluate Hoard's average-case fragmentation.

Collecting fragmentation information for multithreaded applications is problematic because fragmentation is a global property. Updating the maximum memory in use and the maximum memory allocated would serialize all memory operations and thus seriously perturb allocation behavior. We cannot simply use the maximum memory in use for a serial execution because a parallel execution of a program may lead it to require much more memory than a serial execution.

We solve this problem by collecting traces of memory operations and processing these traces off-line. We modified Hoard so that (when collecting traces) each per-processor heap records every memory operation along with a timestamp (using the SPARC high-resolution timers via gethrtime()) into a memory-mapped buffer and writes this trace to disk upon program termination. We then merge the traces in timestamp order to build a complete trace of memory operations. We process the resulting trace to compute maximum memory allocated and required. Collecting these traces results in nearly a threefold slow-down in memory operations but does not excessively disturb their parallelism, so we believe that these traces are a faithful representation of the fragmentation induced by Hoard.

7.8.1 Single-threaded Applications

In order to measure Hoard's impact on space for uniprocessor applications, we measure fragmentation for the Memory-Intensive benchmark suite (see Section 3.1.1). We follow Wilson and Johnstone [46] and report memory allocated without counting overhead (like

per-object headers) to focus on the allocation *policy* rather than the *mechanism*. Hoard's fragmentation for these applications is between 1.05 and 1.2, except for *espresso*, which consumes 46% more memory than it requires. *Espresso* is an unusual program since it uses a large number of different size classes for a small amount of memory required (less than 300K), and this behavior leads Hoard to waste space within each 8K heap block.

7.8.2 Multithreaded Applications

Table 7.3 shows that the fragmentation results for the multithreaded benchmarks are generally quite good, ranging from nearly no fragmentation (1.02) for *BEMengine* to 1.24 for *threadtest*. The anomaly is *shbench*. This benchmark uses a large range of object sizes, randomly chosen from 8 to 100, and many objects remain live for the duration of the program (470K of its maximum 550K objects remain in use at the end of the run cited here). These unfreed objects are randomly scattered across heap blocks, making it impossible to recycle them for different size classes. This extremely random behavior is not likely to be representative of real programs [46] but it does show that Hoard's method of maintaining one size class per heap block can yield poor memory efficiency for certain behaviors, although Hoard still attains good scalable performance for this application (see Figure 7.7(b)).

7.8.3 Sensitivity Study

We also examined the effect of changing the empty fraction on runtime and fragmentation for the multithreaded benchmarks. Because heap blocks are returned to the global heap (for reuse by other threads) when the heap crosses the emptiness threshold, the empty fraction affects both synchronization and fragmentation. We varied the empty fraction from 1/8 to 1/2 and saw very little change in runtime and fragmentation. We chose this range to ex-

program	runtime (sec)			
	f = 1/8	f = 1/4	f = 1/2	
threadtest	1.27	1.28	1.19	
shbench	1.45	1.50	1.44	
BEMengine	86.85	87.49	88.03	
Barnes-Hut	16.52	16.13	16.41	
	throughput (memory ops/sec)			
Larson	4,407,654	4,416,303	4,352,163	

Table 7.4: Runtime on 14 processors using Hoard with different empty fractions.

program	fragmentation			
	f = 1/8	f = 1/4	f = 1/2	
threadtest	1.22	1.24	1.22	
shbench	3.17	3.17	3.16	
Larson	1.22	1.22	1.61	
BEMengine	1.02	1.02	1.02	
Barnes-Hut	1.18	1.18	1.18	

Table 7.5: Fragmentation on 14 processors using Hoard with different empty fractions.

ercise the tension between increased (worst-case) fragmentation and synchronization costs. The only benchmark which is substantially affected by these changes in the empty fraction is the *Larson* benchmark, whose fragmentation increases from 1.22 to 1.61 for an empty fraction of 1/2. Table 7.4 presents the runtime for these programs on 14 processors (we report the number of memory operations per second for the Larson benchmark, which runs for 30 seconds), and Table 7.5 presents the fragmentation results. Hoard's runtime is robust with respect to changes in the empty fraction because programs tend to reach a steady state in memory usage and stay within even as small an empty fraction as 1/8, as described in Section 7.5.2.

7.9 Related Work

While dynamic storage allocation is one of the most studied topics in computer science, there has been relatively little work on concurrent memory allocators. In this section, we place past work into a taxonomy of memory allocator algorithms. We address the blowup and allocator-induced false sharing characteristics of each of these algorithms and compare them to Hoard.

7.9.1 Taxonomy of Memory Allocator Algorithms

Our taxonomy consists of the following five categories:

Serial single heap. Only one processor may access the heap at a time (Solaris, Windows NT/2000 [48]).

Concurrent single heap. Many processors may simultaneously operate on one shared heap ([13, 43, 44, 40, 41]).

Pure private heaps. Each processor has its own heap (STL [65], Cilk [14]).

Private heaps with ownership. Each processor has its own heap, but memory is always returned to its "owner" processor (*MTmalloc*, *Ptmalloc* [31], *LKmalloc* [49]).

Private heaps with thresholds. Each processor has its own heap which can hold a limited amount of free memory (DYNIX kernel allocator [52], Vee and Hsu [81]).

Below we discuss these single and multiple-heap algorithms, focusing on the false sharing and blowup characteristics of each.

Allocator algorithm	fast?	scalable?	avoids	avoids
			false sharing?	blowup?
serial single heap	✓			✓
concurrent single heap		maybe		✓
pure private heaps	✓	✓		unbounded
private heaps w/ownership:				
Ptmalloc [31]	✓	✓		O(P)
MTmalloc	✓			O(P)
LKmalloc [49]	✓	✓	✓	O(P)
private heaps w/thresholds	✓	✓		√
Hoard	✓	✓	√	✓

Table 7.6: A taxonomy of memory allocation algorithms discussed in this chapter.

7.9.2 Single Heap Allocation

Serial single heap allocators often exhibit extremely low fragmentation over a wide range of real programs [46] and are quite fast on uniprocessors [50]. Since they typically protect the heap with a single lock that serializes memory operations and introduces contention, they are inappropriate for use with most parallel multithreaded programs. In multithreaded programs, contention for the lock prevents allocator performance from scaling with the number of processors. Many modern operating systems provide such memory allocators in the default library, including Solaris and IRIX. Windows NT/2000/XP uses 64-bit atomic operations on freelists rather than locks [48] which is also unscalable because the head of each freelist is a central bottleneck⁵. These allocators all actively induce false sharing.

Concurrent single heap allocation implements the heap as a concurrent data structure, such as a concurrent B-tree [32, 33, 40, 41, 43, 44] or a freelist with locks on each free block [13, 22, 74]. This approach reduces to a serial single heap in the common case when most allocations are from a small number of object sizes. Johnstone and Wilson show

⁵The Windows allocator and some of Iyengar's allocators use one freelist for each object size or range of sizes [40, 41, 48]

that for every program they examined, the vast majority of objects allocated are of only a few sizes [45]. Each memory operation on these structures requires either time linear in the number of free blocks or $O(\log C)$ time, where C is the number of *size classes* of allocated objects. A size class is a range of object sizes that are grouped together (e.g., all objects between 32 and 36 bytes are treated as 36-byte objects). Like serial single heaps, these allocators actively induce false sharing. Another problem with these allocators is that they make use of many locks or atomic update operations (e.g., compare-and-swap), which are quite expensive on modern architectures.

State-of-the-art serial allocators are so well engineered that most memory operations involve only a handful of instructions [50]. An *uncontended* lock acquisition and release accounts for about half of the total runtime of these memory operations. In order to be competitive, a memory allocator can only acquire and release at most two locks in the common case, or incur three atomic operations. Hoard requires only one lock for each malloc and two for each free.

7.9.3 Multiple Heap Allocation

In this section, we discuss multiple-heap allocators as if heaps were directly associated with processors. However, because operating systems are generally free to switch processors at any time, user-space memory allocators cannot guarantee a one-to-one connection between heaps and executing processors.

Multiple heap allocators therefore use a variety of techniques to map threads onto heaps. These techniques include assigning one heap for each thread using thread-specific data [65], by using a currently unused heap from a collection of heaps [31], round-robin heap assignment (as in *MTmalloc*, provided with Solaris 7 as a replacement allocator for

multithreaded applications), or by providing a mapping function that maps threads onto a collection of heaps (*LKmalloc* [49], Hoard). For simplicity of exposition in the remainder of the thesis, we assume that there is exactly one thread bound to each processor and one heap for each of these threads. We describe Hoard's mapping strategy in Section 7.2.

We group existing multiple-heap allocators into three categories, which we describe in detail below: pure private heaps, private heaps with ownership, and private heaps with thresholds. STL's (Standard Template Library) pthread_alloc, Cilk 4.1, and many ad hoc allocators use pure private heaps allocation [14, 65]. Each processor has its own perprocessor heap that it uses for every memory operation (the allocator mallocs from its heap and frees to its heap). Each per-processor heap is "purely private" because each processor never accesses any other heap for any memory operation. After one thread allocates an object, a second thread can free it; in pure private heaps allocators, this memory is placed in the second thread's heap. Since parts of the same cache line may be placed on multiple heaps, pure private-heaps allocators passively induce false sharing. Worse, pure private-heaps allocators exhibit unbounded memory consumption given a producer-consumer allocation pattern, as described in Section 7.1.2. Hoard avoids this problem by returning freed blocks to the heap that owns them.

Private heaps with ownership allocators return free blocks to the heap that allocated them. This algorithm, used by MTmalloc, Ptmalloc [31] and LKmalloc [49], yields O(P) blowup, whereas Hoard has O(1) blowup. Ptmalloc and MTmalloc can actively induce false sharing (different threads may allocate from the same heap). LKmalloc's permanent assignment of large regions of memory to processors and its immediate return of freed blocks to these regions, while leading to O(P) blowup, should have the advantage of eliminating allocator-induced false sharing, although Larson and Krishnan did not explicitly

address this issue. Hoard explicitly takes steps to reduce false sharing, while maintaining O(1) blowup.

Both *Ptmalloc* and *MTmalloc* also suffer from scalability bottlenecks. In *Ptmalloc*, each malloc chooses the first heap that is not currently in use (caching the resulting choice for the next attempt). This heap selection strategy causes substantial bus traffic which limits *Ptmalloc*'s scalability to about 6 processors, as we show in Section 7.6. *MTmalloc* performs round-robin heap assignment by maintaining a "nextHeap" global variable that is updated by every call to malloc. This variable is a source of contention that makes *MTmalloc* unscalable and actively induces false sharing. Hoard has no centralized bottlenecks except for the global heap, which is not a frequent source of contention for reasons described in Section 7.5.1.

The DYNIX kernel memory allocator by McKenney and Slingwine [52] and the single object-size allocator by Vee and Hsu [81] employ a *private heaps with thresholds* algorithm. These allocators are efficient and scalable because they move large blocks of memory between a hierarchy of per-processor heaps and heaps shared by multiple processors. When a per-processor heap has more than a certain amount of free memory (the threshold), some portion of the free memory is moved to a shared heap. This strategy bounds blowup to a constant factor, since no heap may hold more than some fixed amount of free memory. The mechanisms that control this motion and the units of memory moved by the DYNIX and Vee and Hsu allocators differ significantly from those used by Hoard. Both of these allocators passively induce false sharing by making it very easy for pieces of the same cache line to be recycled. As long as the amount of free memory does not exceed the threshold, pieces of the same cache line spread across processors will be repeatedly reused to satisfy memory requests. Also, these allocators are forced to synchronize every

time the threshold amount of memory is allocated or freed, while Hoard can avoid synchronization altogether while the emptiness of per-processor heaps is within the empty fraction. On the other hand, these allocators do avoid the two-fold slowdown that can occur in the worst-case described for Hoard in Section 7.5.1.

Table 7.6 presents a summary of the above allocator algorithms, along with their speed, scalability, false sharing and blowup characteristics. As can be seen from the table, the algorithms closest to Hoard are Vee and Hsu, DYNIX, and LKmalloc. The first two fail to avoid passively-induced false sharing and are forced to synchronize with a global heap after each threshold amount of memory is consumed or freed, while Hoard avoids false sharing and is not required to synchronize until the emptiness threshold is crossed or when a heap does not have sufficient memory. LKmalloc has similar synchronization behavior to Hoard and avoids allocator-induced false sharing, but has O(P) blowup.

7.10 Conclusion

In this chapter, we have introduced the Hoard memory allocator. Hoard improves on previous memory allocators by simultaneously providing four features that are important for scalable application performance: speed, scalability, false sharing avoidance, and low fragmentation. Hoard's novel organization of per-processor and global heaps along with its discipline for moving heap blocks across heaps enables Hoard to achieve these features and is the key contribution of this work. Our analysis shows that Hoard has provably bounded blowup and low expected case synchronization. Our experimental results on eleven programs demonstrate that in practice Hoard has low fragmentation, avoids false sharing, and scales very well. In addition, we show that Hoard's performance and fragmentation are robust with respect to its primary parameter, the empty fraction. Since scalable application

performance clearly requires scalable architecture and runtime system support, Hoard thus takes a key step in this direction.

Chapter 8

Conclusion

Despite its long history, memory management remains a significant performance and scalability bottleneck for modern high-performance applications. Programmers currently build custom memory managers by hand in order to achieve high performance or semantics they cannot obtain with the system-provided general-purpose allocator. This process is difficult, error-prone, precludes code reuse, and results in sub-optimal memory usage. Because of scalability problems in system-provided general-purpose allocators, multithreaded applications often do not scale on multiprocessors. These problems prevent many applications from achieving high performance.

8.1 Contributions

In this thesis, we present heap layers, a software infrastructure that simplifies construction and reuse of high-performance memory managers. We show that heap layers allow programmers to build memory managers that match or exceed the performance of their monolithic hand-tuned counterparts. We show that the use of custom memory managers

is generally a mistake, yielding no significant gains in performance. We present reaps, a generalization of regions and heaps that provides high performance while addressing the special needs of server applications on uniprocessors. To address the additional problems posed by multithreaded applications, we develop Hoard, a scalable concurrent memory manager. Our experimental results demonstrate that Hoard achieves its goals of scalability, false-sharing avoidance, and bounded memory consumption.

The key contribution of this thesis is the development of a framework for understanding and constructing high-performance memory managers. We show that, despite the long history of work on memory management, we can still build much better memory managers.

8.2 Future Work

The research presented in this thesis points to several areas for future work. First, heap layers are an enabling technology for experimentation. Most design decisions in memory managers are made early and thus are difficult to change. Using heap layers, these design decisions can be isolated in individual layers, facilitating experimentation with different policies and mechanisms. We believe that we can use heap layers to solve open questions in memory management, including the effects of allocation policies and mechanisms on cache locality (other researchers have begun using heap layers to this end [66]).

Heap layers can also be used to develop richer application-specific memory managers. Using profile information, it is possible to discover allocation and access patterns and produce custom memory managers that exploit these, using heap layers to go beyond previous work in this direction [34]. While we show that most custom memory managers do not provide significant performance gains, we believe that exploiting richer profiles and adapt-

ing to more complex application behavior can provide improved performance, especially on multiprocessors. Such optimizations include padding out the allocation of key variables to avoid false sharing and providing special allocation spaces optimized for certain sharing patterns, e.g., those in producer-consumer relationships.

New architectures, including chip multiprocessors and simultaneous multithreading, present new oppportunities and challenges for memory management. These architectures provide caches that are shared at a per-chip level, encouraging programmers to exploit parallelism by communicating in these caches. However, Hoard currently comprises only two levels of memory access: per-processor and global. We believe that extending Hoard to support multiple levels of sharing will enable programmers to transparently achieve higher performance on these architectures.

We have developed two different memory managers, Hoard and reaps, to address two aspects of memory management. Hoard provides scalable concurrent general-purpose memory management, and reaps provide extra semantics that are especially useful for server applications and compilers. We believe that combining these two into one memory manager would simultaneously address the needs of many high-performance applications.

Finally, many recent programming languages (notably, Java and C#) include garbage collection. Our work can be used as the basis for garbage collection: notably, Hoard has seen use as the allocator in the context of a Java Virtual Machine. However, Hoard does not enable many possible optimizations exploited by certain garbage collectors. Previous authors have explored the use of conservative garbage collection on general memory allocators [62]. We believe that the heap layers infrastructure enables far greater synergy between collectors and allocators and should provide good opportunities for optimization.

¹John Calcote, personal communication.

In particular, reaps can enable a hybrid garbage collector to exploit region inference or explicit region constructs while allowing collection within regions. We expect many more opportunities to arise by combining our insights and infrastructures with garbage collection.

8.3 Availability of Software

Our memory managers and most of the benchmarks described in this thesis are available for download. The most recent and archived versions of Hoard are available at http://www.hoard.org. The Hoard distribution includes those benchmarks available for public redistribution. Other software and benchmarks are available from the author's website, linked from the Hoard website.

Bibliography

- [1] Umut Acar, Emery Berger, Robert Blumofe, and Dionysios Papadopoulos. Hood: A threads library for multiprogrammed multiprocessors. http://www.cs.utexas.edu/users/hood, September 1999.
- [2] Apache Foundation. Apache Web server. http://www.apache.org.
- [3] G. Attardi and T. Flagella. A customizable memory management framework. In *Proceedings of the USENIX C++ Conference*, Cambridge, Massachussetts, 1994.
- [4] Giuseppe Attardi, Tito Flagella, and Pietro Iglio. A customizable memory management framework for C++. In *Software Practice & Experience*, number 28(11), pages 1143–1183. Wiley, 1998.
- [5] J. Barnes and P. Hut. A hierarchical $O(N \log N)$ force-calculation algorithm. *Nature*, 324:446–449, 1986.
- [6] David A. Barrett and Benjamin G. Zorn. Using lifetime predictors to improve memory allocation performance. In *Proceedings of the 1993 ACM SIGPLAN Conference on Programming Language Design and Implementation (PLDI)*, pages 187–196, Albuquerque, New Mexico, June 1993.

- [7] Don Batory, Clay Johnson, Bob MacDonald, and Dale von Heeder. Achieving extensibility through product-lines and domain-specific languages: A case study. In *Proceedings of the International Conference on Software Reuse*, Vienna, Austria, 2000.
- [8] bCandid.com, Inc. http://www.bcandid.com.
- [9] William S. Beebee and Martin C. Rinard. An implementation of scoped memory for Real-Time Java. In *EMSOFT*, pages 289–305, 2001.
- [10] Emery D. Berger, Kathryn S. McKinley, Robert D. Blumofe, and Paul R. Wilson. Hoard: A scalable memory allocator for multithreaded applications. In *International Conference on Architectural Support for Programming Languages and Operating Systems (ASPLOS-IX)*, pages 117–128, Cambridge, MA, November 2000.
- [11] Emery D. Berger, Benjamin G. Zorn, and Kathryn S. McKinley. Composing high-performance memory allocators. In *Proceedings of the 2001 ACM SIGPLAN Conference on Programming Language Design and Implementation (PLDI)*, Snowbird, Utah, June 2001.
- [12] Emery D. Berger, Benjamin G. Zorn, and Kathryn S. McKinley. Reconsidering custom memory allocation. In *Proceedings of the Conference on Object-Oriented Programming: Systems, Languages, and Applications (OOPSLA)* 2002, Seattle, Washington, November 2002.
- [13] B. Bigler, S. Allan, and R. Oldehoeft. Parallel dynamic storage allocation. *International Conference on Parallel Processing*, pages 272–275, 1985.
- [14] Robert D. Blumofe and Charles E. Leiserson. Scheduling multithreaded computations

- by work stealing. In *Proceedings of the 35th Annual Symposium on Foundations of Computer Science (FOCS)*, pages 356–368, Santa Fe, New Mexico, November 1994.
- [15] Greg Bollella, James Gosling, Benjamin Brosgol, Peter Dibble, Steve Furr, and Mark Turnbull. *The Real-Time Specification for Java*. Addison-Wesley, 2000.
- [16] Gilad Bracha and William Cook. Mixin-based inheritance. In Norman Meyrowitz, editor, Proceedings of the Conference on Object-Oriented Programming: Systems, Languages, and Applications (OOPSLA) / Proceedings of the European Conference on Object-Oriented Programming (ECOOP), pages 303–311, Ottawa, Canada, 1990. ACM Press.
- [17] Dov Bulka and David Mayhew. *Efficient C++*. Addison-Wesley, 2001.
- [18] Richard Cardone and Calvin Lin. Comparing frameworks and layered refinement. In Proceedings of the 23rd International Conference on Software Engineering (ICSE), May 2001.
- [19] Trishul Chilimbi. Efficient representations and abstractions for quantifying and exploiting data reference locality. In *Proceedings of the 2001 ACM SIGPLAN Conference on Programming Language Design and Implementation (PLDI)*, Snowbird, Utah, June 2001.
- [20] Trishul M. Chilimbi, Mark D. Hill, and James R. Larus. Cache-conscious structure layout. In *Proceedings of the 1999 ACM SIGPLAN Conference on Programming Language Design and Implementation (PLDI)*, pages 1–12, Atlanta, GA, May 1999.
- [21] Coyote Systems, Inc. http://www.coyotesystems.com.

- [22] Carla Schlatter Ellis and Thomas J. Olson. Algorithms for parallel memory allocation. *International Journal of Parallel Programming*, 17(4):303–345, 1988.
- [23] Margaret A. Ellis and Bjarne Stroustrop. *The Annotated C++ Reference Manual*. Addison-Wesley, 1990.
- [24] Robert R. Fenichel and Jerome C. Yochelson. A Lisp garbage collector for virtual memory computer systems. *Communications of the ACM*, 12(11):611–612, November 1969.
- [25] Robert P. Fitzgerald, Todd B. Knoblock, Erik Ruf, Bjarne Steensgaard, and David Tarditi. Marmot: an optimizing compiler for Java. *Software Practice and Experience*, 30(3):199–232, 2000.
- [26] Boris Fomitchev. STLport. http://www.stlport.org/.
- [27] Christopher W. Fraser and David R. Hanson. *A Retargetable C Compiler: Design and Implementation*. Addison-Wesley, 1995.
- [28] Free Software Foundation. GCC Home Page. http://gcc.gnu.org/.
- [29] David Gay and Alex Aiken. Memory management with explicit regions. In *Proceedings of the 1998 ACM SIGPLAN Conference on Programming Language Design and Implementation (PLDI)*, pages 313 323, Montreal, Canada, June 1998.
- [30] David Gay and Alex Aiken. Language support for regions. In *Proceedings of the 2001*ACM SIGPLAN Conference on Programming Language Design and Implementation
 (PLDI), pages 70 80, Snowbird, Utah, June 2001.
- [31] Wolfram Gloger. Dynamic memory allocator implementations in Linux system libraries. http://www.dent.med.uni-muenchen.de/~wmglo/malloc-slides.html.

- [32] A. Gottlieb and J. Wilson. Using the buddy system for concurrent memory allocation.

 Technical Report System Software Note 6, Courant Institute, 1981.
- [33] A. Gottlieb and J. Wilson. Parallelizing the usual buddy algorithm. Technical Report System Software Note 37, Courant Institute, 1982.
- [34] Dirk Grunwald and Benjamin Zorn. CustoMalloc: Efficient synthesized memory allocators. In *Software Practice & Experience*, number 23(8), pages 851–869. Wiley, August 1993.
- [35] Dirk Grunwald, Benjamin Zorn, and Robert Henderson. Improving the cache locality of memory allocation. In *Proceedings of the 1993 ACM SIGPLAN Conference on Programming Language Design and Implementation (PLDI)*, pages 177–186, New York, NY, June 1993.
- [36] Sam Guyer, Daniel A. Jiménez, and Calvin Lin. The C-Breeze compiler infrastructure. Technical Report UTCS-TR01-43, The University of Texas at Austin, November 2001.
- [37] David R. Hanson. Fast allocation and deallocation of memory based on object lifetimes. In *Software Practice & Experience*, number 20(1), pages 5–12. Wiley, January 1990.
- [38] David R. Hanson. C Interfaces and Implementation. Addison-Wesley, 1997.
- [39] Reed Hastings and Bob Joyce. Purify: Fast detection of memory leaks and access errors. In *Proceedings of the Winter USENIX 1992 Conference*, pages 125–136, December 1992.

- [40] Arun K. Iyengar. *Dynamic Storage Allocation on a Multiprocessor*. PhD thesis, MIT, 1992. MIT Laboratory for Computer Science Technical Report MIT/LCS/TR–560.
- [41] Arun K. Iyengar. Parallel dynamic storage allocation algorithms. In *Fifth IEEE Symposium on Parallel and Distributed Processing*. IEEE Press, 1993.
- [42] T.E. Jeremiassen and S.J. Eggers. Reducing false sharing on shared memory multiprocessors through compile time data transformations. In ACM Symposium on Principles and Practice of Parallel Programming (PPOPP), pages 179–188, July 1995.
- [43] T. Johnson. A concurrent fast-fits memory manager. Technical Report TR91-009, University of Florida, Department of CIS, 1991.
- [44] Theodore Johnson and Tim Davis. Space efficient parallel buddy memory management. Technical Report TR92-008, University of Florida, Department of CIS, 1992.
- [45] Mark S. Johnstone. *Non-Compacting Memory Allocation and Real-Time Garbage Collection*. PhD thesis, University of Texas at Austin, December 1997.
- [46] Mark S. Johnstone and Paul R. Wilson. The memory fragmentation problem: Solved? In *Proceedings of the International Symposium on Memory Management*, Vancouver, B.C., Canada, 1998.
- [47] K. Kennedy and K. S. McKinley. Optimizing for parallelism and data locality. In Proceedings of the Sixth International Conference on Supercomputing, pages 323– 334, Distributed Computing, July 1992.
- [48] Murali R. Krishnan. Heap: Pleasures and pains. Microsoft Developer Newsletter, February 1999.

- [49] Per-Åke Larson and Murali Krishnan. Memory allocation for long-running server applications. In *Proceedings of the International Symposium on Memory Management*, Vancouver, B.C., Canada, 1998.
- [50] Doug Lea. A memory allocator. http://g.oswego.edu/dl/html/malloc.html.
- [51] Bil Lewis. comp.programming.threads FAQ. http://www.lambdacs.com/newsgroup/FAQ.html.
- [52] Paul E. McKenney and Jack Slingwine. Efficient kernel memory allocation on shared-memory multiprocessor. In USENIX Association, editor, *Proceedings of the Winter 1993 USENIX Conference: January 25–29, 1993, San Diego, California, USA*, pages 295–305, Berkeley, CA, USA, Winter 1993. USENIX.
- [53] Scott Meyers. *Effective C++*. Addison-Wesley, 1996.
- [54] Scott Meyers. *More Effective C++*. Addison-Wesley, 1997.
- [55] MicroQuill, Inc. http://www.microquill.com.
- [56] Bartosz Milewski. *C++ In Action: Industrial-Strength Programming Techniques*. Addison-Wesley, 2001.
- [57] Girija J. Narlikar and Guy E. Blelloch. Space-efficient scheduling of nested parallelism. ACM Transactions on Programming Languages and Systems, 21(1):138–173, January 1999.
- [58] Philip A. Nelson. bc An arbitrary precision calculator language. http://www.gnu.org/software/bc/bc.html.

- [59] Lutz Prechelt. An empirical comparison of seven programming languages. *IEEE Computer*, 33(10):23–29, 2000.
- [60] Jeffrey Richter. Advanced Windows: the developer's guide to the Win32 API for Windows NT 3.5 and Windows 95. Microsoft Press.
- [61] J. M. Robson. Worst case fragmentation of first fit and best fit storage allocation strategies. *ACM Computer Journal*, 20(3):242–244, August 1977.
- [62] Gustavo Rodriguez-Rivera, Mike Spertus, and Charles Fiterman. Conservative garbage collection for general memory allocators. In *Proceedings of the International Symposium on Memory Management*.
- [63] D. T. Ross. The AED free storage package. *Communications of the ACM*, 10(8):481–492, 1967.
- [64] Matthew L. Seidl and Benjamin G. Zorn. Segregating heap objects by reference behavior and lifetime. In *International Conference on Architectural Support for Programming Languages and Operating Systems (ASPLOS-VIII)*, pages 12–23, October 1998.
- [65] SGI. The Standard Template Library for C++: Allocators. http://www.sgi.com/tech/stl/Allocators.html.
- [66] Ran Shaham and Trishul Chilimbi. Cache-conscious coallocation of hot data streams (submitted for publication). July 2002.
- [67] Yannis Smaragdakis and Don Batory. Implementing layered design with mixin layers. In Eric Jul, editor, *Proceedings of the European Conference on Object-Oriented Programming (ECOOP '98)*, pages 550–570, Brussels, Belgium, 1998.

- [68] Standard Performance Evaluation Corporation. SPEC2000. http://www.spec.org.
- [69] Standard Performance Evaluation Corporation. SPEC95. http://www.spec.org.
- [70] Standard Performance Evaluation Corporation. SPECweb99. http://www.spec.org/osg/web99/.
- [71] Darko Stefanović. Properties of Age-Based Automatic Memory Reclamation Algorithms. PhD thesis, Department of Computer Science, University of Massachusetts, Amherst, Massachusetts, December 1998.
- [72] D. Stein and D. Shah. Implementing lightweight threads. In *Proceedings of the 1992 USENIX Summer Conference*, pages 1–9, 1992.
- [73] Lincoln Stein, Doug MacEachern, and Linda Mui. Writing Apache Modules with Perl and C. O'Reilly & Associates, 1999.
- [74] H. Stone. Parallel memory allocation using the FETCH-AND-ADD instruction. Technical Report RC 9674, IBM T. J. Watson Research Center, November 1982.
- [75] Bjarne Stroustrup. *The C++ Programming Language, Second Edition*. (Addison-Wesley), 1991.
- [76] Suzanne Pierce. PPRC: Microsoft's Tool Box. http://research.microsoft.com/research/pprc/mstoolbox.asp.
- [77] Mads Tofte and Jean-Pierre Talpin. Region-based memory management. *Information and Computation*, 132(2):109–176, 1997.
- [78] Josep Torrellas, Monica S. Lam, and John L. Hennessy. False sharing and spatial

- locality in multiprocessor caches. *IEEE Transactions on Computers*, 43(6):651–663, 1994.
- [79] Dan N. Truong, François Bodin, and André Seznec. Improving cache behavior of dynamically allocated data structures. In *International Conference on Parallel Archi*tectures and Compilation Techniques, pages 322–329, October 1998.
- [80] Michael VanHilst and David Notkin. Using role components to implement collaboration-based designs. In *Proceedings of OOPSLA 1996*, pages 359–369, October 1996.
- [81] Voon-Yee Vee and Wen-Jing Hsu. A scalable and efficient storage allocator on shared-memory multiprocessors. In *International Symposium on Parallel Architectures, Algorithms, and Networks (I-SPAN'99)*, pages 230–235, Fremantle, Western Australia, June 1999.
- [82] Ronald Veldema, Thilo Kielmann, and Henri E. Bal. Optimizing Java-specific overheads: Java at the speed of C? In *HPCN Europe*, pages 685–692, 2001.
- [83] Kiem-Phong Vo. Vmalloc: A general and efficient memory allocator. In *Software Practice & Experience*, number 26, pages 1–18. Wiley, 1996.
- [84] Olivier Wall. Private communication. February 2001.
- [85] Mark Weiser, Alan Demers, and Carl Hauser. The Portable Common Runtime approach to interoperability. In *Twelfth ACM Symposium on Operating Systems Principles*, December 1989.
- [86] P. R. Wilson, M. S. Johnstone, M. Neely, and D. Boles. Dynamic storage allocation: A survey and critical review. *Lecture Notes in Computer Science*, 986, 1995.

- [87] Paul R. Wilson. Uniprocessor garbage collection techniques. In *Proc. Int. Workshop on Memory Management*, number 637, Saint-Malo (France), 1992. Springer-Verlag.
- [88] Benjamin G. Zorn. The measured cost of conservative garbage collection. *Software Practice and Experience*, 23(7):733–756, 1993.

Vita

Emery David Berger was born in New York City to George and Sharon Berger, and has two

younger brothers, Ryan and Doug. He grew up in Florida and received a B.S. in Computer

Science from the University of Miami. He received a Master's degree in Computer Sciences

from the University of Texas at Austin in 1991. He and his wife Elayne then taught at the

Benjamin Franklin International School in Barcelona, Spain for two years. He returned to

the University of Texas to pursue a Ph.D. and spent two summers as a research intern at

Microsoft Research in Redmond, Washington. In September 2002, he joins the faculty of

the Department of Computer Science at the University of Massachusetts, Amherst.

Permanent Address: 19 Woodlot Road

Amherst, MA 01002

USA

This dissertation was typeset with LATeX 2ε by the author.

134